AvertD[™] Genetic Risk Assessment Test for Opioid Use Disorder

October 20, 2022 Clinical Chemistry and Clinical Toxicology Devices Panel SOLVD Health



AvertD[™] Genetic Risk Assessment Test for Opioid Use Disorder

Keri Donaldson, MD, MSCE Chief Executive Officer SOLVD Health

Opioid Epidemic is a Public Health Emergency in the United States

- Despite efforts to reduce prescription opioid use, people are still becoming addicted¹
- Need additional measures to develop safer prescribing practices
- Current risk assessment tools have limitations
- No FDA-approved test to assess genetic risk of developing OUD

AvertD: Innovative Genetic Risk Assessment Test

Uses genetic polymorphisms involved in brain reward pathways

- Specifically designed and trained for OUD
 Includes genes associated with brain
- reward pathways and addiction

Assesses genetic risk of developing OUD after taking prescription oral opioids for acute pain

 Machine learning algorithm specifically trained to classify individuals with and without OUD

Key Components of AvertD

- Sample Collection Kit
 - Instructions for Use / Patient information label sheet
 - 2 flocked swabs
 - 2 vials with DNA stabilizing solution
- Multiplex PCR instrument (510(k) cleared)
 - Amplification Mix
 - Reagent Module
 - Microarray
 - Proprietary software





AvertD Testing is Simple Step 1: Sample Collected and Mailed to CLIA-Certified Lab

CO-6

Step 1 Sample collected and mailed to CLIA-certified lab



Step 2: CLIA-certified Lab Processes Sample and Generates Report

Step 1 Step 2 DNA extraction using standard Sample collected and mailed Lab receives and qualified method to CLIA-certified lab processes the sample Multiplex PCR DNA amplification using assay PCR amplification mix Allele specific primer extension with 3 fluorescent label using assay reagent module on analyzer Hybridization and immobilization of extended oligonucleotides to Microarray on analyzer Microarray chip washed and dried to remove unbound material Signal detection and analysis using assay-specific software on analyzer

Step 3: AvertD Results Considered in Conjunction with Clinical Evaluation for Individually Tailored Pain Management Decision

Step 1 Sample collected and mailed to CLIA-certified lab

Step 2

Lab receives and processes the sample

Step 3

Results used with clinical evaluation for individually tailored pain management decision making



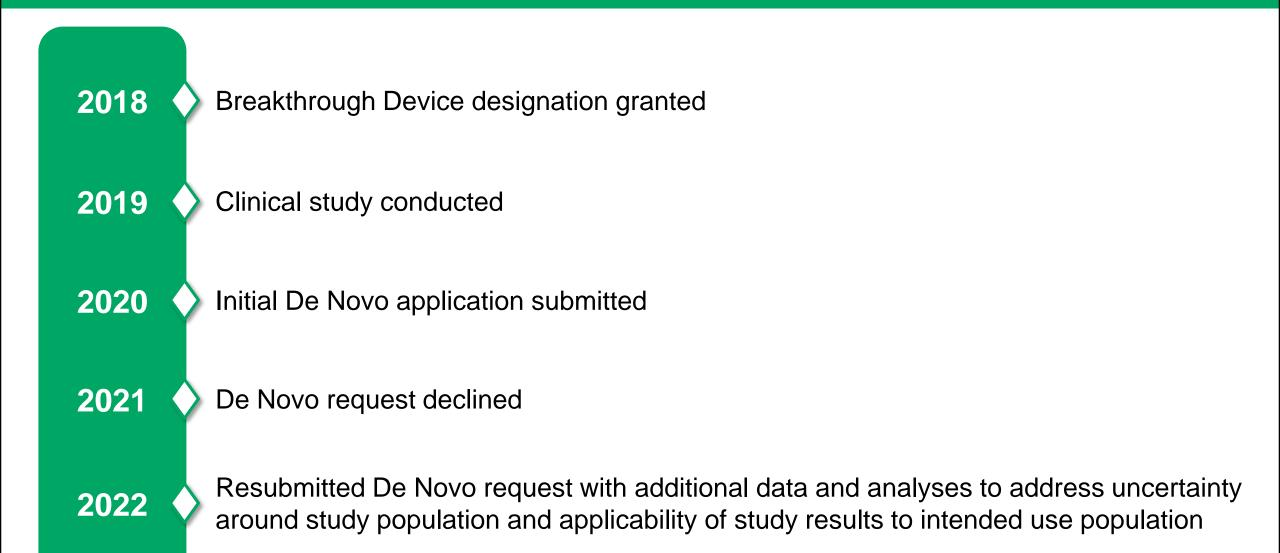




Key Elements of Proposed Indication

- AvertD is a genotyping test
 - Detects 15 clinically relevant SNPs to identify patients at increased genetic risk for OUD
- ≥18 years of age, being prescribed oral opioids for acute pain
- Facilitates shared (patient/provider) informed decision making
- Intended for use as part of a clinical evaluation and assessment

Regulatory History



AvertD is Effective Risk Assessment Test to Help Identify Those Who May Be at Increased Risk of OUD

- Met specificity and sensitivity performance goals
- Those identified as high genetic risk are 18 times more likely to develop OUD (high diagnostic odds ratio)

AvertD used in conjunction with a complete clinical evaluation will further enhance shared, informed decision-making regarding use of prescription oral opioids for acute pain

Agenda

Epidemiology, Current Practice Guidelines and Unmet Need

Joseph Garbely, DO, DFASAM, FAPA

Distinguished Fellow of the American Society of Addiction Medicine Fellow of the American Psychiatric Association Faculty, Penn State University and Drexel University College of Medicine National Director and Board Member of Physician In-Training Committee, ASAM

Study Design and Results

Keri Donaldson, MD, MSCE

Chief Executive Officer SOLVD Health

Chris Zacko, MD

Additional Analyses Performed to Address FDA Questions

Christine Brauer, PhD Regulatory Affairs Consultant

Clinical Perspective

Spine Surgeon Member of Enhanced Recovery After Surgery (ERAS) Professor and Vice-Chair of Quality, Dept of Neurosurgery Penn State Health Milton S Hershey Medical Center



Epidemiology, Current Practice Guidelines, and Unmet Need

Joseph Garbely, DO, DFASAM, FAPA

Distinguished Fellow of the American Society of Addiction Medicine

Fellow of the American Psychiatric Association

Faculty, Penn State University and Drexel University College of Medicine

Member of Board of Directors and National Director of Physician In-Training Committee, ASAM

OUD is Condition Characterized By Desire to Obtain and Take Opioids Despite Social and Professional Consequences

- Overpowering desire to use opioids
- Increased opioid tolerance
- Withdrawal syndrome when discontinued in commission of active addiction, a chronic brain disease
- Prevalence in general U.S. population ~1%^{1, 2}

Opioid Epidemic Began with and Continues to be Fueled by Prescription Oral Opioids

~80% of heroin users reported that they began with prescription opioids¹

- 13.4 million people self-reported misused prescription opioids during previous year²
- Overdose deaths involving prescription opioids increased nearly five times from 1999 to 2020³

Approaches to Help Prevent Opioid Addiction

- Prescribing guidelines and educational materials
 - Use non-opioid alternatives when appropriate for acute pain
 - Reduce duration and dosage of prescribed opioids
- Risk assessments cornerstone of today's clinical practice
 - Patient interviews
 - Medical record review
 - Risk questionnaires

Limitations of Current Risk Assessments

Currently available risk stratification toolsshow insufficient accuracy for classification of patients as at low or high risk for abuse or misuse.

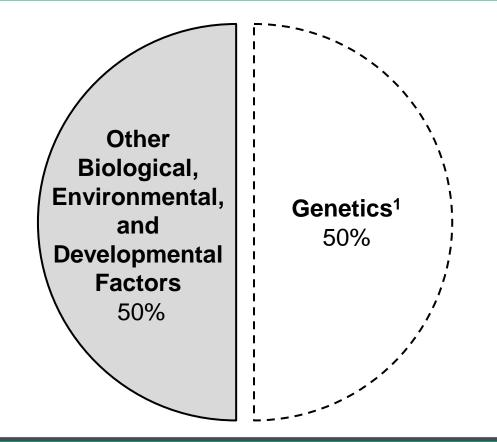
CDC Statement, Dowell et al. 2016

...despite risk assessment tools becoming a widespread aspect of the prescribing of opioids in pain management care environments, they appeared to be **of little value for identifying patients at high vs low risk**

Klimas 2019

None of the current risk assessment tools assess genetic risk for developing OUD

Genetics Account for ~50% of a Person's Risk for Drug Addiction^{1, 2}



Genetic and environmental factors interact with critical developmental stages in a person's life to affect addiction risk

1. NIH: National Institute of Drug Abuse (NIDA); 2. Berrettini et al. 2017

Genetic Variants are Associated with OUD Risk

- Numerous genes identified in both candidate gene and genome-wide association approaches^{1, 2, 3, 4}
 - Opioid receptors
 - Mu (OPRM1) and kappa (OPRK1)
 - Delta-opioid receptor (OPRD1)
 - Dopamine receptors
 - DRD1, DRD2, DRD5

1. Crist et al. 2019; 2. Deak and Johnson 2021; 3. Berrettini et al. 2017; 4. Deak et al. 2022

Genetic Predisposition Occurs in Meso-Limbic System

- Chemical messages release dopamine
- Genes control these messages and subsequent release "brain reward pathways"
- Genetic mutations affecting brain reward pathways can result in substance seeking behavior

Unmet Need Summary

- Opioid epidemic began with and continues to be fueled by prescription oral opioids
- Genetics contribute significantly to risk of developing OUD
- Current risk assessment tools do not take into consideration the role of genetics
- Genetic risk assessment test is needed



Study Design and Results

Keri Donaldson, MD, MSCE Chief Executive Officer SOLVD Health

Clinical Study Design

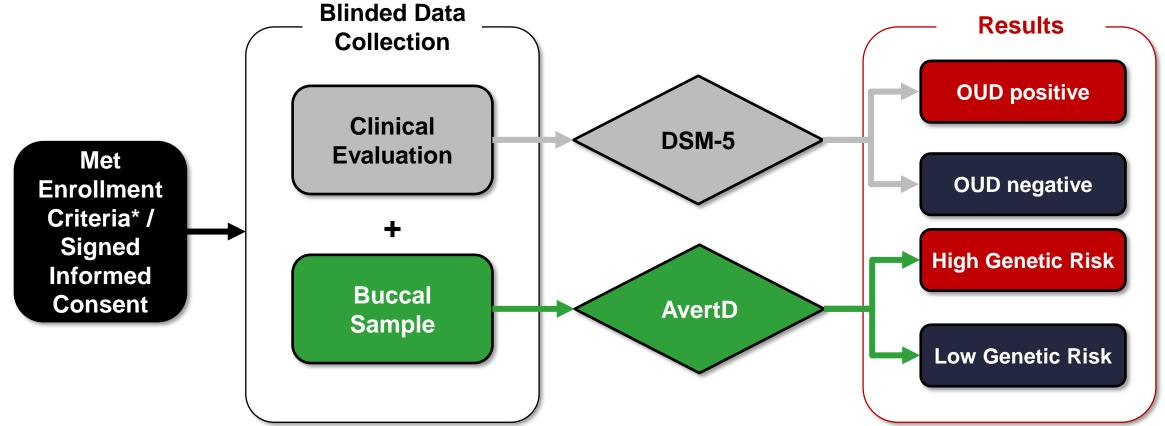
- Blinded, multi-center study
- Differentiate high/low genetic risk for OUD
- Enrolled all participants who met inclusion / exclusion criteria
- In the second second
 - 6 general practice sites
 - I research only site
 - 3 sites providing medication assisted OUD treatment
- Prospective study with one retrospective element

Retrospective Design Element: Participants Self-Reported Opioid Exposure

- Adults ≥ 18 interviewed by site personnel for index exposure
 - Oral opioids prescribed and taken ≥ 1 year prior to interview

- Exposure consistent with acute pain (range of 4–30 days)
- Self-reported opioid use minimizes potential known biases associated with prescription records
 - Many patients may not fill opioid prescriptions, or fill them but do not take them^{1, 2, 3}

Study Overview



*Enrollment Criteria

- ≥ 18 years of age
- Prior prescription opioid use
 - At least 1 year prior to enrollment
 - \geq 4 to \leq 30 days

Co-Primary Effectiveness Endpoints

- Sensitivity:
 - Proportion with OUD correctly identified by AvertD as high genetic risk
 - Lower limit of 95% CI must exceed Performance Goal of 59.5%
- Specificity:
 - Proportion without OUD correctly identified by AvertD as low genetic risk
 - Lower limit of 95% CI must exceed Performance Goal of 55.5%

Co-Secondary Effectiveness Endpoints

Positive likelihood ratio (LR+)

 $LR + = \frac{Sensitivity}{1-Specificty}$

Negative likelihood ratio (LR-)

$$LR- = \frac{1-Sensitivity}{Specificity}$$

Random Representative Sampling Used to Ensure Study Population Represented Intended Use Population

- Blinded, independent statistician randomly selected participants post-enrollment to ensure adequate participants in each strata
 - Sex
 - Age
 - Time from opioid index exposure to enrollment
 - Likelihood of OUD (presence or absence of any SUD)

Study Participants

- 812 participants enrolled
- Blinded statistician determined 689 participants sufficient to meet stratification criteria
- Sample size statistically powered to assess sensitivity and specificity
- 385 participants selected at random to fill strata and ensure
 - Study population represented U.S. prescription opioid population
 - Adequate representation of patients with OUD

Study Population Demographics and Clinical Characteristics

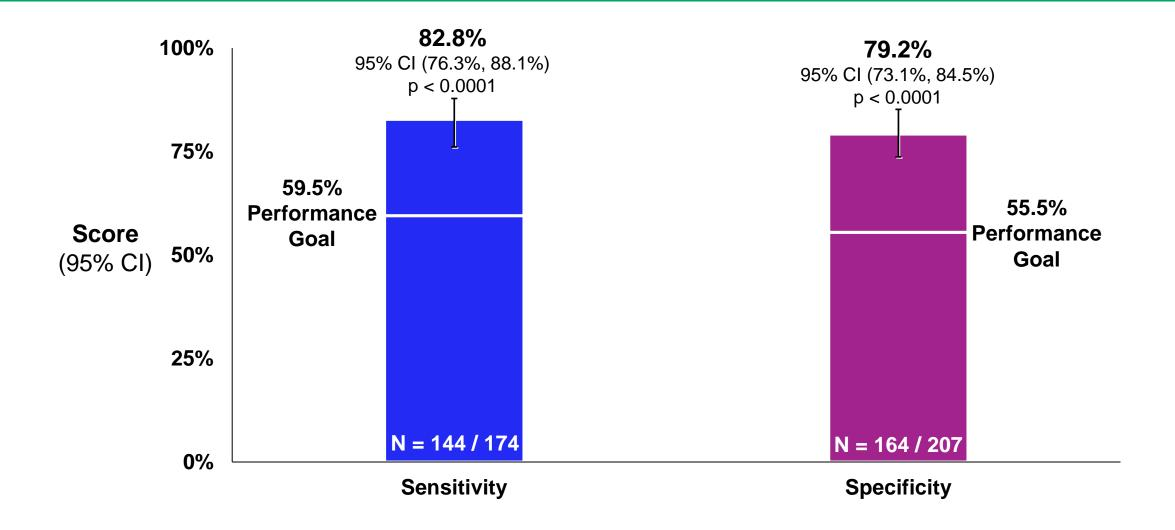
		N = 385
Sex	Male	58%
	Female	42%
Race*	White	92%
	Non-white	6%
Ethnicity	Hispanic	24%
	Non-Hispanic	76%
OUD Status	Positive	45%
	Negative	55%

Study Population Stratification

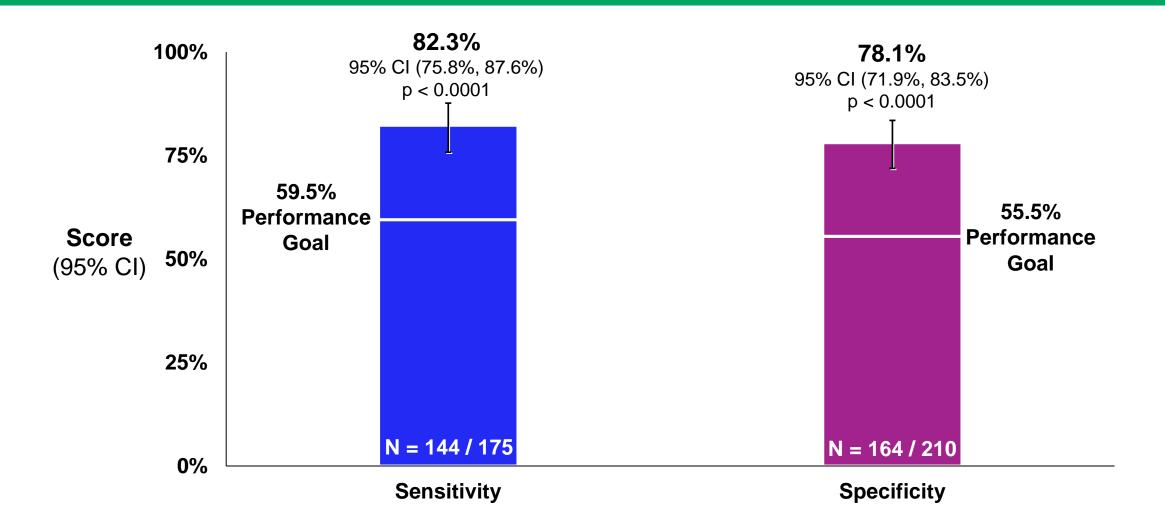
		N = 385	
Sov	Male	58%	
Sex	Female	42%	
	18 – 34	36%	
Age at Enrollment	35 – 49	32%	
	50 – 64	20%	
	≥ 65	12%	
Prospective Prognostic Enrichment	High	53%	
Likelihood of OUD based on presence/absence of SUD	Low	47%	
Time from Opioid Index	≥ 4 Years	78%	
Exposure to Enrollment	1 – 3 Years	22%	

Primary Efficacy and Subgroup Analysis

AvertD Met Prespecified Efficacy Endpoints for Performance Goals



Worst-Case Imputation for Missing Data Support the Robustness of the Data



Subgroup Analysis for Sensitivity Results Based on Sex and Age Demonstrate Robustness of Test Accuracy

		n / N	Sensitivity	Point Estimate (95% CI)	Subgroup p-value
Overall		144 / 174	H	82.8% (76.3 – 88.1)	
0	Females	56 / 66		84.9% (73.9 – 92.5)	0.68
Sex	Males	88 / 108		81.5% (72.9 – 88.3)	
Age	18 – 34	61 / 74		82.4% (71.8 – 90.3)	
	35 – 49	52 / 61		85.3% (73.8 – 93.0)	0.90
	50 – 64	20 / 25	——— н	80.0% (59.3 – 93.2)	
	≥ 65	11 / 14	·•	78.6% (49.2 – 95.3)	
		0	25 50 75 10	00	

CO-36 Subgroup Analysis for Sensitivity Results Related to Opioid Exposure, Race, and Ethnicity Demonstrate Robustness of Test Accuracy

		n / N	Sensitivity	,	Point Estimate (95% CI)	Subgroup p-value
Overall		144 / 174		H	82.8% (76.3 – 88.1)	
Time from Opioid Index Exposure to Enrollment	1 – 3 yrs	19 / 24	F		79.2% (57.9 – 92.9)	0.57
	4+ yrs	125 / 150		H	83.3% (76.4 – 88.9)	
Race and Ethnicity	White	127 / 157		H	80.9% (73.9 – 86.7)	0.13
	Non-White	12 / 12		·•	0 100.0% (73.5 – 100.0)	
	Hispanic	22 / 24			91.7% (73.0 – 98.9)	0.26
	Non- Hispanic	116 / 144		 -	80.6% (73.1 – 86.7)	
			0 25 50	75 10	0	

Subgroup Analysis for Specificity Results Based on Sex and Age Demonstrate Robustness of Test Accuracy

		n / N	Specificity	Point Estimate (95% CI)	Subgroup p-value
Overall		164 / 207	H	79.2% (73.1 – 84.5)	
Cov	Female	75 / 96		78.1% (68.5 – 85.9)	0.70
Sex	Male	89 / 111		80.2% (71.5 – 87.1)	0.73
	18 – 34	51 / 62		82.3% (70.5 – 90.8)	
A = =	35 – 49	51 / 61		83.6% (71.9 – 91.9)	0.04
Age	50 – 64	40 / 51		78.4% (64.7 – 88.7)	0.24
	≥ 65	22 / 33		66.7% (48.2 – 82.0)	
		0	25 50 75 10	00	

CO-38 Subgroup Analysis for Specificity Results Related to Opioid Exposure, Race, Ethnicity Demonstrate Robustness of Test Accuracy

		n / N	Specificity	Point Estimate (95% CI)	Subgroup p-value
Overall		164 / 207	н <mark>е</mark> н	79.2% (73.1 – 84.5)	
Time from Opioid Index	1 – 3 yrs	47 / 60		78.3% (65.8 – 87.9)	0.85
Exposure to Enrollment	4+ yrs	117 / 147		79.6% (72.2 – 85.8)	0.00
	White	155 / 194	H	79.9% (73.6 – 85.3)	0.74
Race	Non-White	9 / 12	·	75.0% (42.8 – 94.5)	0.71
and Ethnicity	Hispanic	47 / 66	⊢	71.2% (58.8 – 81.7)	0.000
	Non- Hispanic	117 / 141	H	83.0% (75.7 – 88.8)	0.066
		() 25 50 75 10	00	

Subgroup Analysis for Sensitivity and Specificity Results Based on Age Demonstrate Robustness of Test Accuracy

		n / N		Se	ensitivit	у	Point Estimate (95% CI)	Subgroup p-value
Overall		144 / 174					82.8% (76.3 – 88.1)	
Ago	< 18	42 / 53					79.3% (65.9 – 89.2)	0.51
Age	≥ 18	102 / 121					84.3% (76.6 – 90.3)	0.51
			0	25	50	75	100	
		n / N		S	pecificit	у	Point Estimate (95% CI)	Subgroup p-value
Overall		n / N 164 / 207		SI	pecificit	<u>у</u>		
	< 18			Sı	pecificit		(95% CI)	p-value
Overall Age	< 18 ≥ 18	164 / 207		S	pecificit		(95% CI) 79.2% (73.1 – 84.5)	

Similar Performance Across Severity of OUD

- Analysis based on OUD severity requested by FDA
- Prevalence of OUD severity in acute pain not well-characterized in literature

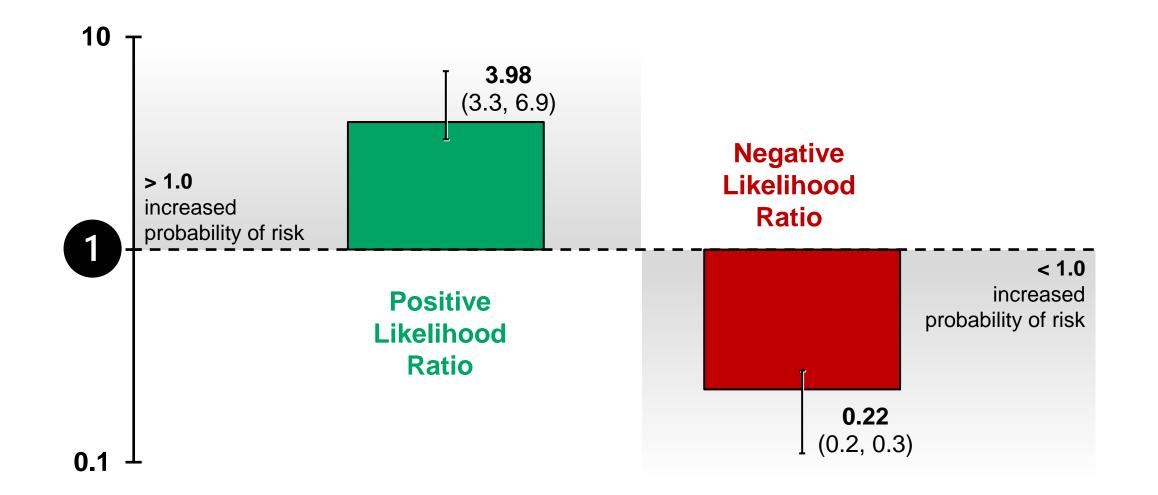
	AvertD	Result		P-value ((1-tailed)			
OUD Severity	Νο	Yes	Sensitivity	Mild vs. Moderate / Severe	Mild / Moderate vs. Severe			
Mild	1	12	92.3%					
Moderate	10	21	67.8%	0.32	0.97			
Severe	18	111	86.0%					

Secondary Endpoint Results Positive and Negative Likelihood Ratios

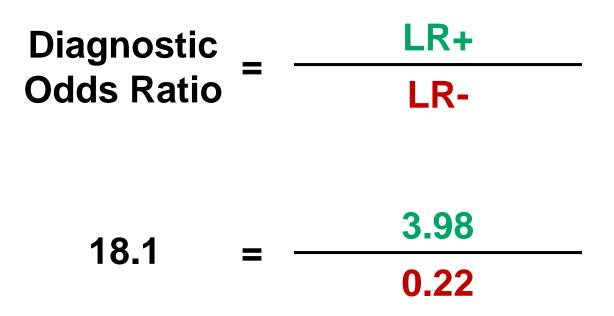
Likelihood Ratios

- LR+ = True positive rate / false positive rate
 - Values > 1 indicate increase probability of risk
- LR- = False negative rate / true negative rate
 - Values < 1 indicate a decreased probability of risk</p>

Secondary Effectiveness Results for Likelihood Ratios Support Primary Results



Diagnostic Odds Ratio for Overall Diagnostic Performance



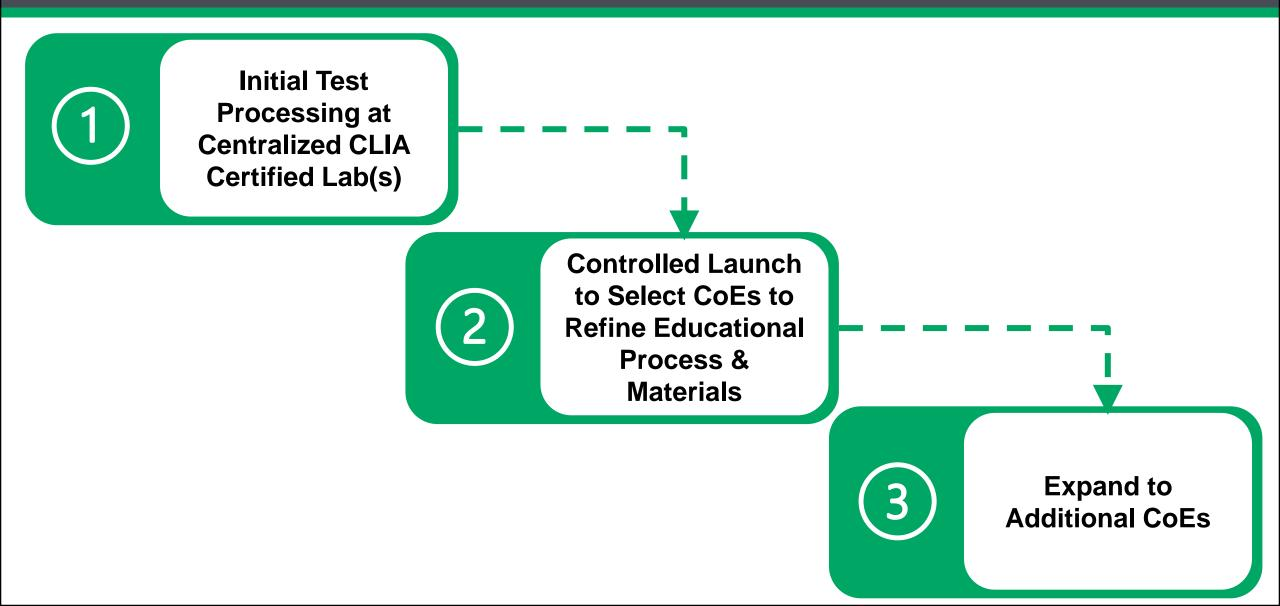
Those with high genetic risk have 18-fold increased risk of OUD compared to those at low risk

Education Program and Materials

Educational Materials to Support Appropriate and Personalized Pain Management Plan

- Genetics are one risk factor for developing OUD
- AvertD assesses genetic risk, does not diagnose OUD
- Prescription-only
 - Administered by an HCP
 - Discussed between HCP and patient
 - Used in conjunction with complete clinical evaluation and current opioid prescribing guidelines

Controlled Launch to Obtain and Incorporate Feedback from Centers of Excellence (CoEs)



Study Design and Results Summary

AvertD Provides Valid Scientific Evidence in Detecting^{CO-49} Those Who May be at High Genetic Risk for OUD

- Co-primary endpoint analyses demonstrate sensitivity and specificity
- Results not impacted by age, sex, time from index exposure, race, or ethnicity
- Likelihood ratios support primary findings
- AvertD provides valuable information to clinicians and patients to help with assessment of risk



Additional Analyses Performed to Address FDA Questions

Christine Brauer, PhD Regulatory Affairs Consultant

Remaining FDA Questions

- 1. Potential impact of multiple CRF versions
- 2. Uncertainty around self-reporting to capture opioid exposure
- 3. Uncertainty in applicability of results from study population to intended use population
 - Difference in study site results
 - Mental health comorbidities

Potential Impact of Multiple CRF Versions

Final CRF Version to Ensure Study Population Met Inclusion/Exclusion Criteria

- All sites were trained on study protocol
- Inclusion/exclusion criteria specified in study protocol used to enroll participants
- Changes to CRFs had no impact on enrollment or outcomes
- CRFs used to capture data evolved throughout the study, e.g.
 - Added State of residence
 - Minimum and maximum days of opioid exposure
- Final CRF version confirmed all 385 participants met the study inclusion/exclusion criteria

Self-Reported Data of Index Exposure to Prescription Oral Opioid

Sites Collected Data to Corroborate Patient Self-Reported Opioid Exposure

- Information from medical records at sites 1 year before and after self-reported index exposure
 - Documentation of surgical procedure or event (e.g., accident) that may result in oral opioid prescription
 - Documentation of oral opioid prescription
 - Physical presence of opioid prescription itself (physical copy, electronic copy, scan or photograph)

Established Systematic Classification for Documenting Robustness of Data on Index Procedure

Key Criteria to Meet Classification

Tier 1 Met inclusion / exclusion criteria

Tier 1 + Documentation of surgery, procedure, or accident in medical record

Tier 2 where opioids may be prescribed Within 1 year of the self-reported exposure

Tier 3	Tier 2 + Medical records noted opioid prescription written
TIEL 2	Within 1 year of the self-reported exposure

Tier 4Tier 3+ Medical records included a physical copy, electronic copy, scan or
photograph of actual prescription133 (35%)

381 (100%)

Observed

n (%)

361 (95%)

318 (83%)

Results from Reanalysis Are Consistent With Primary ^{CO-57} Results

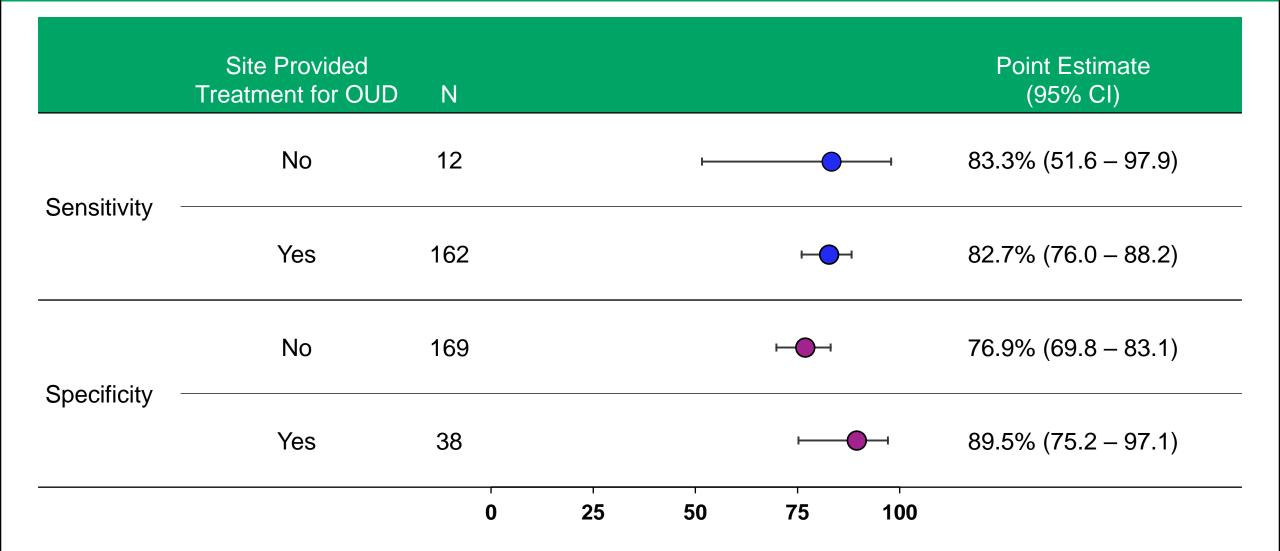
		N					Point Estimate (95% CI)
	Overall	381					82.8% (76.3 – 88.1)
	Tier 1	381					82.8% (76.3 – 88.1)
Sensitivity	Tier 2	361					82.7% (76.0 – 88.2)
	Tier 3	318					82.5% (75.1 – 88.4)
	Tier 4	133					70.7% (54.5 – 83.9)
	Overall	381					79.2% (73.1 – 84.5)
	Tier 1	381					79.2% (73.1 – 84.5)
Specificity	Tier 2	361					78.9% (72.6 – 84.4)
	Tier 3	318					79.6% (72.9 – 85.2)
	Tier 4	133					84.8% (75.8 – 91.4)
			0	25	50	75 100	

Sensitivity and Specificity by Site Specialization

3 Sites Provided Treatment for OUD

- Prescribed medical assisted therapy medication and had providers with SAMHSA Drug Addiction Treatment Act of 2000 waiver certifications
- Remaining 7 sites did not provide treatment for OUD

Sensitivity and Specificity by Site Specialization



Prevalence of Mental Health Comorbidities

Study Population Not Enriched and Consistent with Prevalence Rates in the United States

CO-62

	Stu	idy Particip	877*)	– US Prevalence Data			
History of	Overall Population n (%)		DSM-5 OUD Negative n (%)			DSM-5 OUD Positive n (%)	
Depression	38	10%	17	8%	21	12%	8.1% ¹
Anxiety	36	10%	16	8%	20	11%	3.1 – 9.1% ²
Alcohol Use Disorder	27	7%	17	8%	10	6%	6.2% ³
Bipolar Disorder	13	3%	2	1%	11	6%	$2.8\% - 4.4\%^4$
Other SUD	10	3%	0	-	10	6%	3.9% ⁵
Cannabis Use Disorder	7	2%	1	< 1%	6	3%	1.5% ⁶

* Data not available (n=8)

1. https://www.cdc.gov/nchs/covid19/pulse/mental-health.htm

2. https://adaa.org/understanding-anxiety/facts-statistics

3. https://www.apa.org/topics/substance-use-abuse-addiction/alcohol-disorders

4. https://www.nimh.nih.gov/health/statistics/bipolar-disorder

5. https://www.samhsa.gov/data/sites/default/files/reports/rpt29393/2019NSDUHFFRPDFWHTML/2019NSDUHFFR090120.htm

6. https://pubmed.ncbi.nlm.nih.gov/31586809

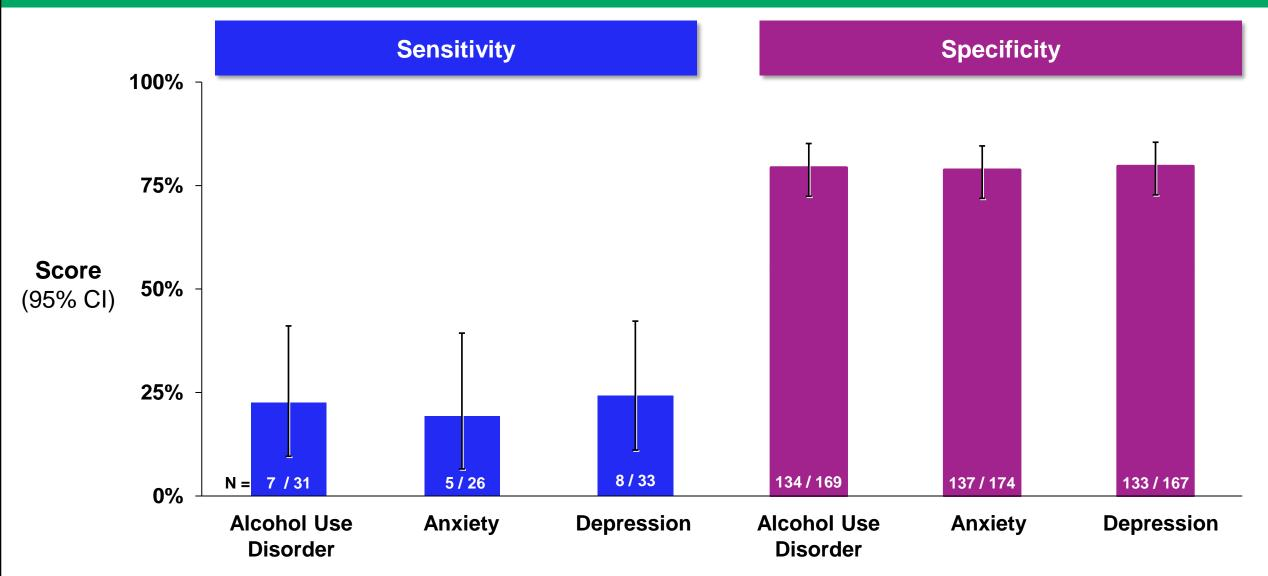
Strong Sensitivity Results for AvertD Regardless of Mental Health Status at Time of Index Exposure

	History of	n / N	Sensitivity	Point Estimate (95% CI)	P-value
	No	123 / 152		80.9% (73.8 - 86.8)	0.00
Depression	Yes	20 / 21	└── ─	95.2% (76.2 - 99.9)	0.28
Aprioty	No	127 / 153		83.0% (76.1 – 88.6)	0 90
Anxiety	Yes	16 / 20		80.0% (56.3 – 94.3)	0.80
Alcohol Use Disorder	No	135 / 163	⊢○ −1	82.8% (76.1 – 88.3)	0.74
Alconol Use Disoldel	Yes	8 / 10	⊢I	80.0% (44.4 - 97.5)	0.74
Pipelar Dicordor	No	136 / 162		84.0% (77.4 - 89.2)	0.26
Bipolar Disorder	Yes	7 / 11	⊢I	63.6% (30.8 - 89.1)	0.20
Other SUD	No	134 / 163		82.2% (75.5 – 87.8)	1 00
Other SUD	Yes	9 / 10	н———— — ——	90.0% (55.5 - 99.8)	1.00
Cannabis Use	No	139 / 167		83.2% (76.7 – 88.6)	0.40
Disorder	Yes	4 / 6		66.7% (22.3 – 95.7)	0.40
		Ó	25 50 75 1	00	

Strong Specificity Results for AvertD Regardless of Mental Health Status at Time of Index Exposure

	History of	n / N			Specific	ty		Point Estimate (95% CI)	P-value
	No	145 / 183				H		79.2% (72.6 - 84.9)	0.01
Depression	Yes	13 / 17						76.5% (50.1 – 93.2)	0.91
Anxiety	No	144 / 184						78.3% (71.6 - 84.0)	0.76
	Yes	14 / 16				·•) i	87.5% (61.7 - 98.5)	0.76
Alcohol Use Disorder	No	147 / 184						79.9% (73.4 - 85.4)	0.57
Alconol Use Disorder	Yes	11 / 16			H			68.8% (41.3 - 89.0)	0.57
Pipelor Disordor	No	157 / 198				H		79.3% (73.0 - 84.7)	0.59
Bipolar Disorder	Yes	1/2			—			50.0% (1.3 – 98.7)	0.59
Other SUD	No	158 / 200						79.0% (72.7 - 84.4)	1.00
Other SUD	Yes	0/0							1.00
Cannabis Use	No	157 / 199						78.9% (72.6 - 84.4)	1.00
Disorder	Yes	1 / 1	I					100% (2.5 – 100.0)	1.00
			0	25	50	75	100		

AvertD Performance Specific to OUD Classification



Data have not been reviewed by FDA

Overall Conclusions of Additional Analyses Performed^{o-66} by SOLVD

- Clinical study population matched intended use population
 - Allowed interpretation of results and demonstrated applicability to intended use population
- Self-reported oral opioid exposure consistent with corroborating documentation in medical record
- Consistent sensitivity and specificity across sites
- Study population not enriched for mental health and non-opioid use disorder comorbidities
- AvertD performance remained same in presence or absence of comorbidities



Clinical Perspective

Chris Zacko, MD

Spine Surgeon

Member of Enhanced Recovery After Surgery (ERAS) Professor and Vice-Chair of Quality, Dept of Neurosurgery Penn State Health Milton S Hershey Medical Center

Many Patients with OUD Start with an Oral Opioid Prescription

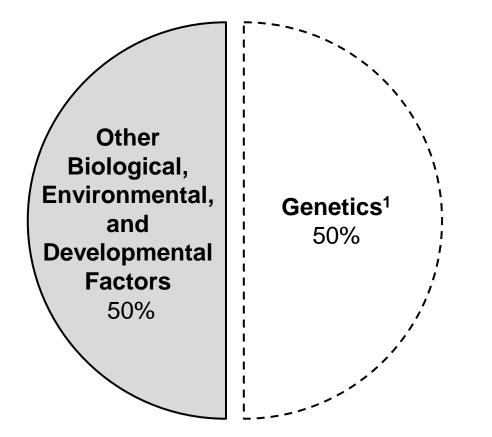
 Prescribing guidelines attempt to reduce opioid addiction and illicit use

- Limiting duration and dosage of exposure
- Risk assessment
- Most guidelines include risk assessment prior to prescribing opioids to determine patient risk of developing OUD
- Current risk mitigation strategies are not working

Limitations of Existing Risk Assessment Tools

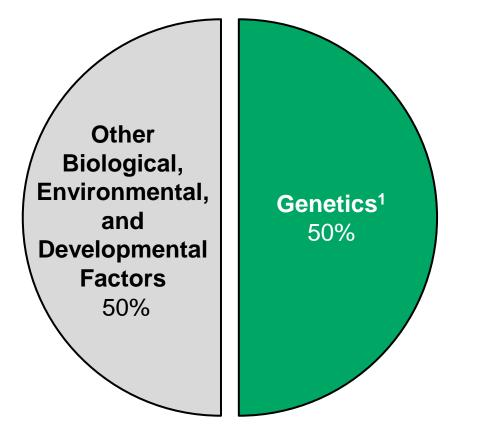
- Risk assessments identify OUD through a retrospective lens
- Risk assessments do not prospectively evaluate predisposition to addiction
- Risk questionnaires designed to assess future risk are not sufficient on their own
 - Subjective
 - Do not account for genetic risk which is a significant component

Current Risk Assessments Fail to Assess for Genetics



Genes can account for ~50% of risk for addiction¹

AvertD Would Enable Physicians to Factor in Genetic CO-71 Component of OUD Risk



AvertD assesses genetic risk of a patient developing OUD with high diagnostic odds ratio (18 X)

Potential Risks of AvertD Can Be Mitigated Through Proper Use, Labeling, and Education

False Negative

- Clinicians following current standard of care for prescribing oral opioids
- Mitigated through proper use, labeling, and education

False Positive

- Sufficient non-opioid alternatives exist for managing acute pain
- If pain management with non-opioid alternatives is insufficient, decision to avoid opioids could be reassessed

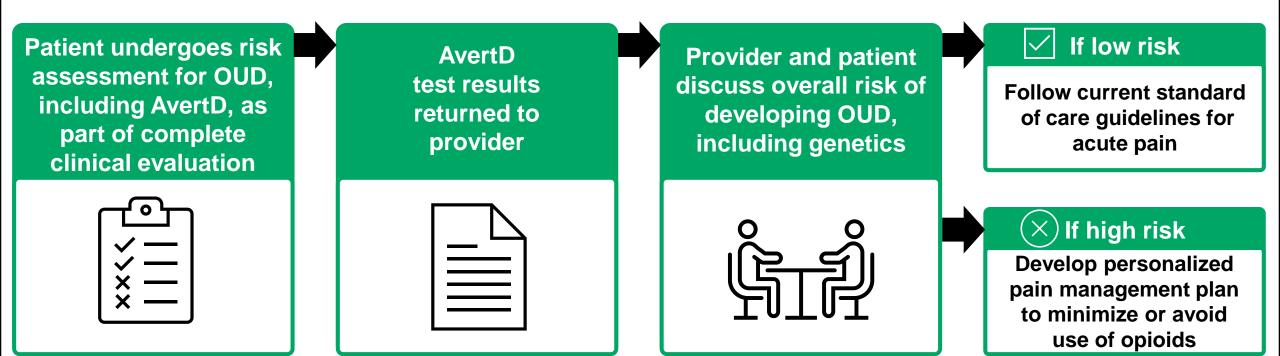
Overreliance, Misinterpretation, Incorrect Action

 Proposed labeling and educational materials describe how test results should be interpreted and used

Individualized Assessment of Risks/Benefits of Surgical Intervention Must Include Post-Operative Pain Control

- Many patients inquire about personal risks of opioid usage
- Currently limited in ability to assess risks
- Prescribing guidelines advise to minimize opioid exposure
- Genetic risk information is increasingly used to present comprehensive precision-medicine solutions to patients
 - Oncologists use BRCA1 / BRCA2
 - Neurologists use APOe4

AvertD Would Enhance Ability to Assess a Patient's Risk of Developing OUD



AvertD[™] Genetic Risk Assessment Test for Opioid Use Disorder

October 20, 2022 Clinical Chemistry and Clinical Toxicology Devices Panel SOLVD Health