

Third Party Review Organization Performance Report

Table of Contents

Introduction and Review Timeline Description	2
Definitions	4
Names of Third Party Review Organizations	6
Third Party Performance Data	7
Initial Third Party Review Time	7
Third Party Hold Time	12
Total Third Party Review Time	17
Total FDA Review Time	22
Total Time to Decision from FDA Receipt	27
Total Time to Decision from Third Party Receipt	32
All Third Party Review Organizations	37
AABB (AABB)	40
Accelerated Device Approval Services (ADAS)	41
BeanStock Ventures (BSV)	44
Center for Measurement Standards of Industrial (CMSI)	45
COLA, Inc. (COLA)	46
Global Quality and Regulatory Services (GQRS)	47
New York State Department of Health (NYSDOH)	48
Nordic Institute of Dental Materials (NIOM)	49
Regulatory Technology Services, LLC (RTS)	50
SGS North America (SGS)	53
Third Party Review Group, LLC (TPRG)	54
TUV SUD America Inc. (TUV)	57
Change Log	60

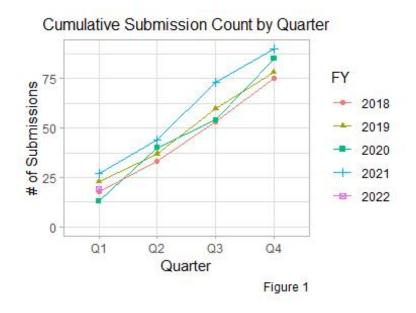
^{*}As of August 13, 2021, Accelerated Device Approval Services, LLC (ADAS) is no longer recognized to conduct 510(k) Third Party Reviews



Introduction and Review Timeline Description

The Accredited Persons Program was created by the FDA Modernization Act of 1997 (FDAMA) to improve the efficiency and timeliness of FDA's 510(k) process. Under the program, FDA accredits Third Parties (Accredited Persons) that are authorized to conduct the primary review of 510(k)s for eligible devices. Under MDUFA IV, the FDA committed to publishing the performance of individual accredited Third Parties with at least five completed submissions on the Web (e.g., average number of holds, average time to final decision). A summary of Third Party Performance Metrics will be posted on a quarterly basis. This report contains data from FY 2018, Q1 through FY 2022, Q1 (October 1, 2017 through December 31, 2021). The number of Third Party Review Organizations with at least 5 completed submissions for each Fiscal Year is shown below:

The cumulative number of Third Party 510(k) submissions accepted by Quarter for each Fiscal Year is shown below:

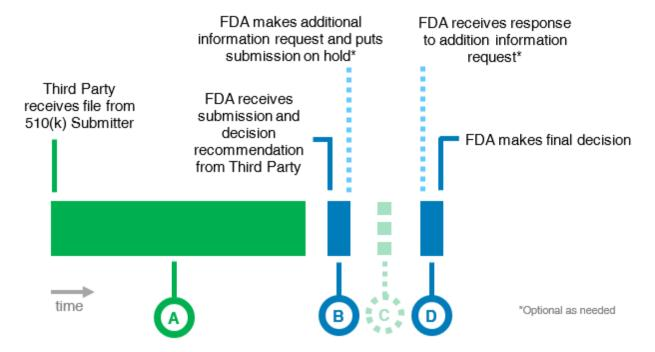


Page 2 of 60 www.fda.gov



A Third Party 510(k) submission goes through four different stages before a final decision is made by FDA.

- Stage A The Third Party receives the file from the 510(k) Submitter, reviews the file, and sends the file and its decision recommendation to FDA.
- Stage B FDA reviews the submission to ensure that the Third Party has submitted all the information needed to make a final decision. If more information is needed, FDA makes a request of additional information, notifies the Third Party, and puts the submission on hold.
- Stage C (Optional) The Third Party reviews FDA's request for additional information and notifies the 510(k) submitter. The Third Party responds to FDA's deficiencies, updating the review memo and submission as necessary. The submission is considered on hold until FDA receives a complete response to its request for additional information.
- Stage D FDA reviews the additional information and makes a final decision.



Page 3 of 60 www.fda.gov



Definitions

1) Initial Third Party Review Time:

- = Date FDA receives Third Party submission
- Date Third Party receives the file from the 510(k) Submitter

Elapsed time in days for the Third Party to review the 510(k) Submitter's file and determine its decision recommendation for a final MDUFA IV decision (SE or NSE). The elapsed time includes the time needed for the 510(k) Submitter to resolve deficiencies. The Third Party provides the Submitter's file, its associated Third Party review documentation and its decision recommendation to FDA.

2) Third Party Hold Time:

- = Date FDA receives response to request for additional information
- Date FDA makes decision to put submission on hold

Elapsed time in days for the Third Party to respond to a request for additional information from FDA for a final MDUFA IV decision (SE or NSE). If the Third Party does not receive a request for additional information, *Third Party Hold Time* is set to 0 days. If the file is placed on hold more than once, this is the total number of days the file has been on hold.

3) Total Third Party Review Time:

= Initial Third Party Review Time + Third Party Hold Time

Elapsed time in days for a Third Party to review a file from a 510(k) Submitter, including the time it is on hold for a final MDUFA IV decision (SE or NSE).

4) Total FDA Review Time:

- = Date FDA makes Final Decision Date FDA receives Third Party Submission
- Third Party Hold Time

Elapsed time in days for FDA to provide a final MDUFA IV decision (SE or NSE) to a Third Party submission. By statute, FDA must provide a final MDUFA IV decision in 30 days. *Total FDA Review Time* does not include the number of days that a submission is on hold waiting for additional information from the Third Party.

5) Total Time to Decision from FDA Receipt:

= Total FDA Review Time + Third Party Hold Time

Elapsed time in days between FDA's receipt of a Third Party submission and FDA's final MDUFA IV decision (SE or NSE). *Total Time to Decision from FDA Receipt* includes *Third Party Hold Time*, while *Total FDA Review Time* does not. For non-Third Party files, *Total Time to Decision from FDA Receipt* is called Total Time to Decision (TTD).

Page 4 of 60 www.fda.gov



6) Total Time to Decision from Third Party Receipt:

= Total Third Party Review Time + Total FDA Review Time

Elapsed time in days for FDA and a Third Party to provide a final MDUFA IV decision (SE or NSE) to a submitter. *Total Time to Decision from Third Party Receipt* spans the entire lifecycle of a TP submission.

Page 5 of 60 www.fda.gov



Names of Third Party Review Organizations

All 3PROs All Third Party Review Organizations

AABB AABB

ADAS Accelerated Device Approval Services

BSV BeanStock Ventures

CMSI Center for Measurement Standards of Industrial

COLA COLA, Inc.

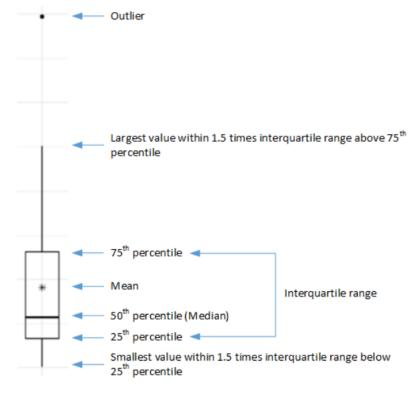
GQRS Global Quality and Regulatory Services
NYSDOH New York State Department of Health
NIOM Nordic Institute of Dental Materials
RTS Regulatory Technology Services, LLC

SGS SGS North America

TPRG Third Party Review Group, LLC

TUV SUD America Inc.

Box Plot Legend:



Box Plot Sources:

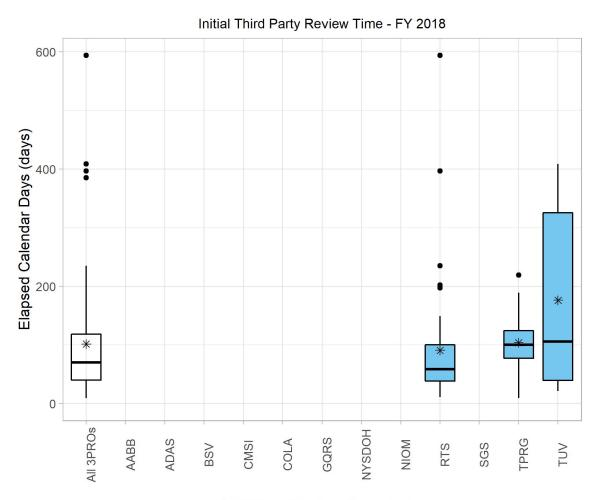
Tukey (John W. Tukey (1977). Exploratory Data Analysis. Addison-Wesley.)
H. Wickham. ggplot2: Elegant Graphics for Data Analysis. Springer-Verlag New York, 2016.

Page 6 of 60 www.fda.gov

^{*}As of August 13, 2021, Accelerated Device Approval Services, LLC (ADAS) is no longer recognized to conduct 510(k) Third Party Reviews

Third Party Performance Data

Initial Third Party Review Time
*As of August 13, 2021, Accelerated Device Approval Services, LLC (ADAS) is no longer recognized to conduct 510(k) Third Party Reviews



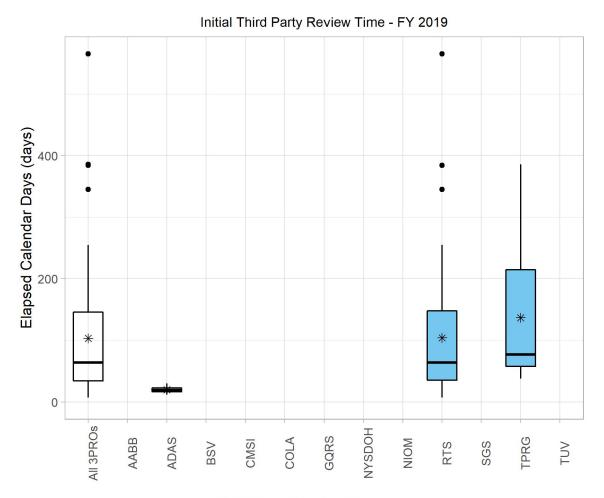
Third Party Review Organization

Figure 2

Page **7** of **60** www.fda.gov







Third Party Review Organization

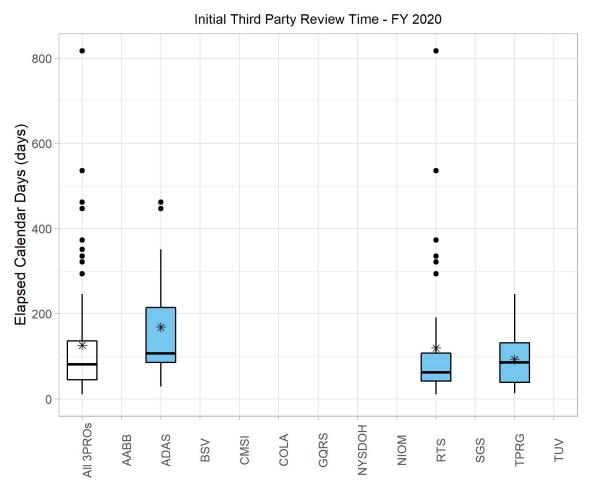
Figure 3

Page 8 of 60 www.fda.gov



Version 1 of FY2022, Q1

*As of August 13, 2021, Accelerated Device Approval Services, LLC (ADAS) is no longer recognized to conduct 510(k) Third Party Reviews



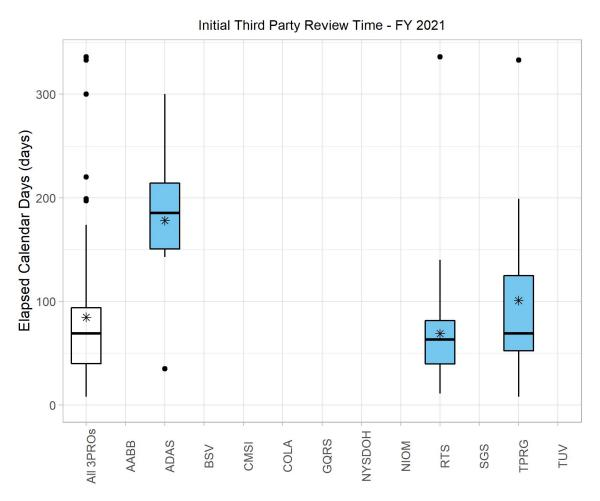
Third Party Review Organization

Figure 4

Page 9 of 60 www.fda.gov







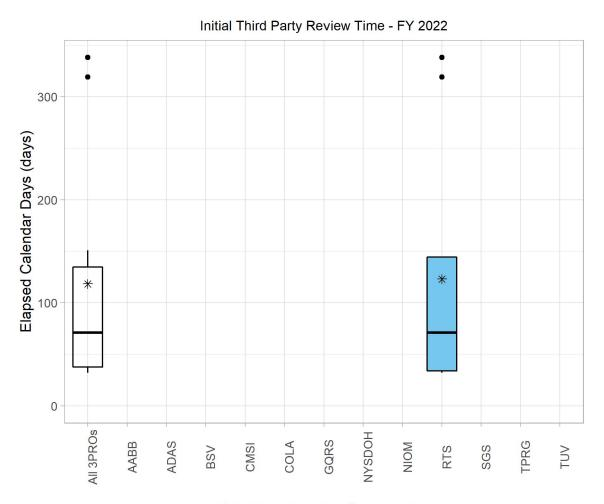
Third Party Review Organization

Figure 5

Page 10 of 60 www.fda.gov





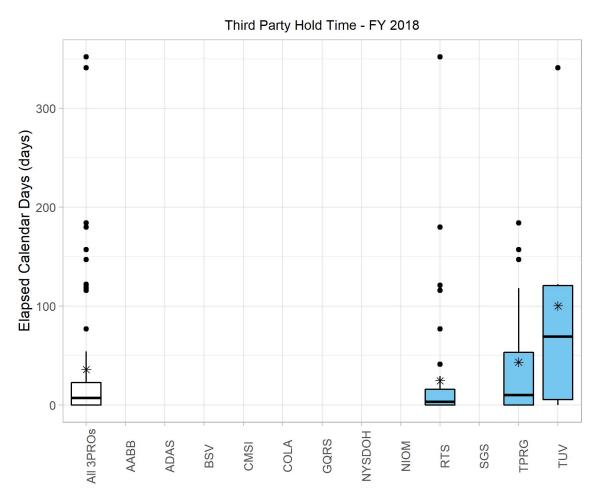


Third Party Review Organization

Figure 6

Page 11 of 60 www.fda.gov





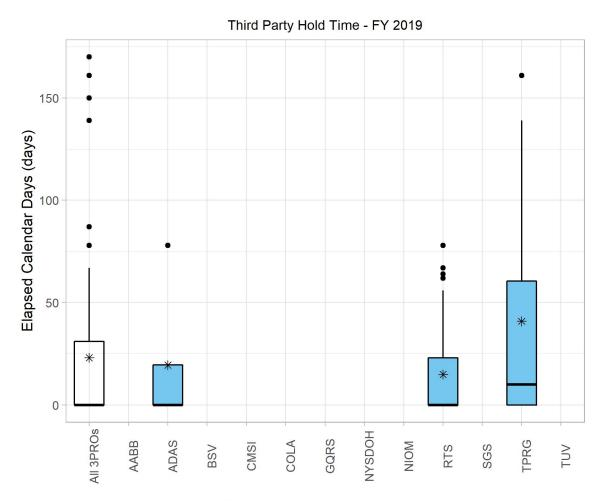
Third Party Review Organization

Figure 7

Page 12 of 60 www.fda.gov







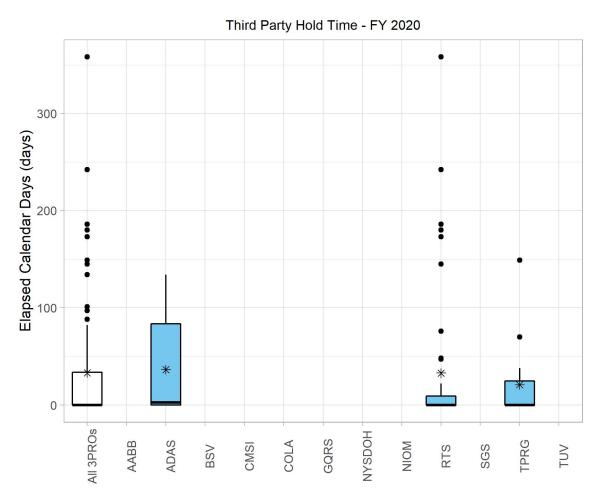
Third Party Review Organization

Figure 8

Page 13 of 60 www.fda.gov







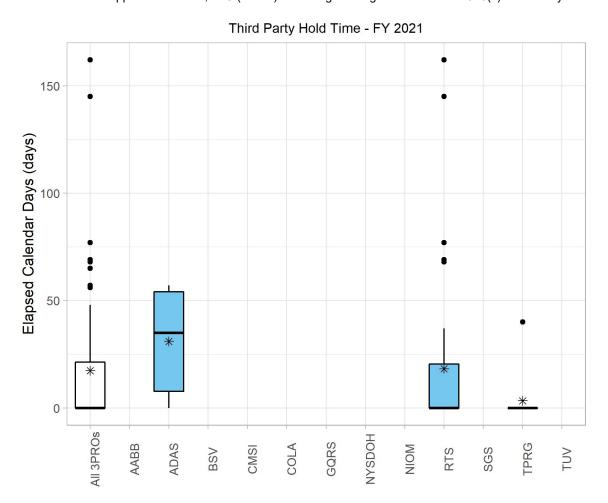
Third Party Review Organization

Figure 9

Page 14 of 60 www.fda.gov







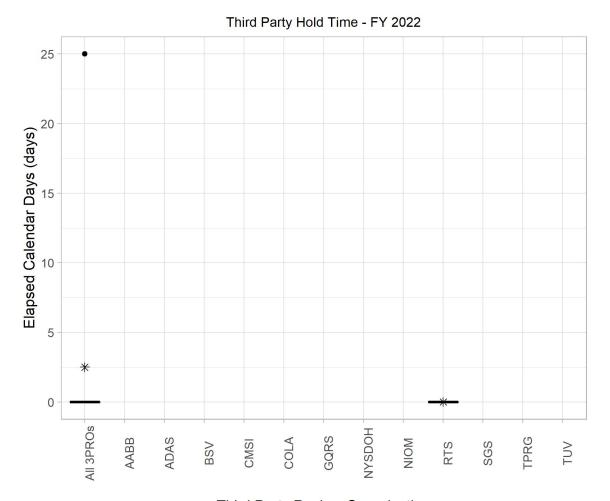
Third Party Review Organization

Figure 10

Page 15 of 60 www.fda.gov





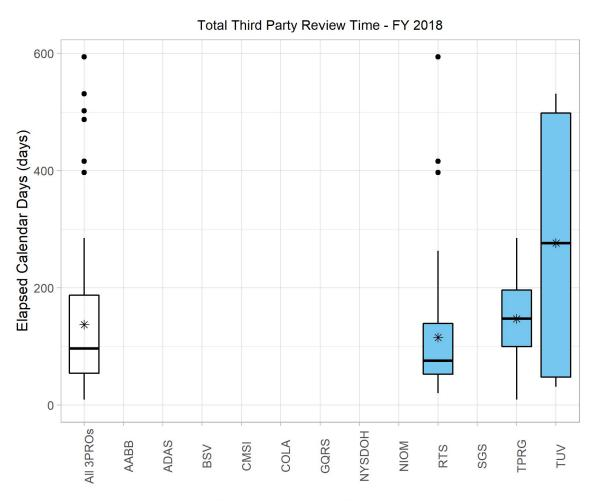


Third Party Review Organization

Figure 11

Page 16 of 60 www.fda.gov





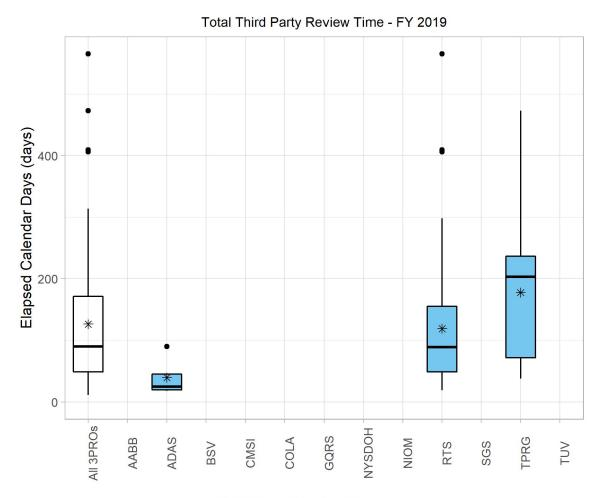
Third Party Review Organization

Figure 12

Page 17 of 60 www.fda.gov







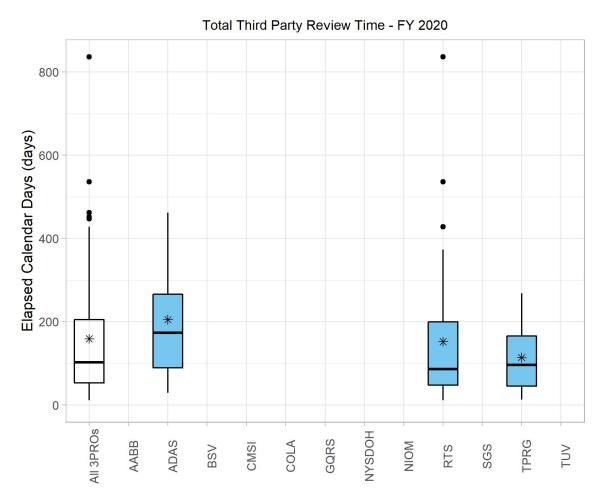
Third Party Review Organization

Figure 13

Page 18 of 60 www.fda.gov







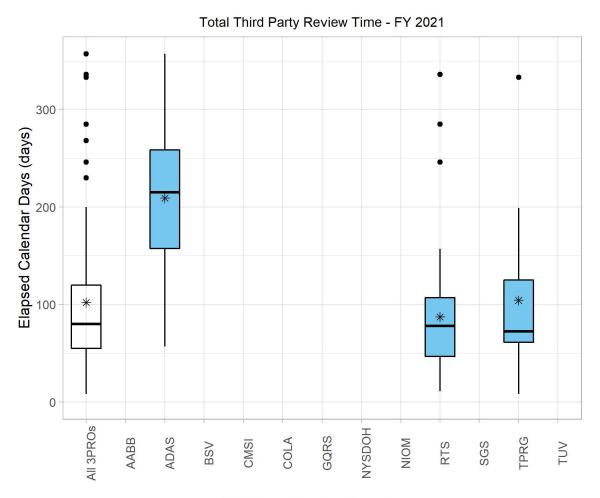
Third Party Review Organization

Figure 14

Page 19 of 60 www.fda.gov







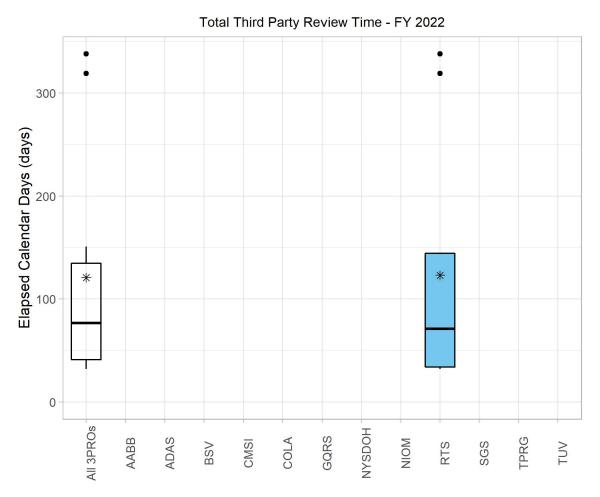
Third Party Review Organization

Figure 15

Page 20 of 60 www.fda.gov







Third Party Review Organization

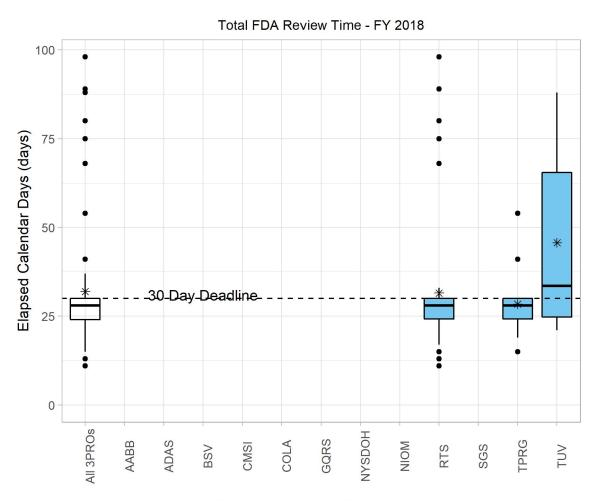
Figure 16

Page 21 of 60 www.fda.gov



Total FDA Review Time

*As of August 13, 2021, Accelerated Device Approval Services, LLC (ADAS) is no longer recognized to conduct 510(k) Third Party Reviews



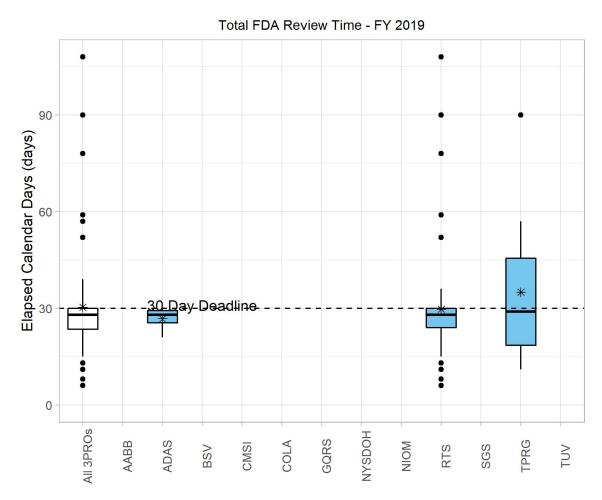
Third Party Review Organization

Figure 17

Page 22 of 60 www.fda.gov







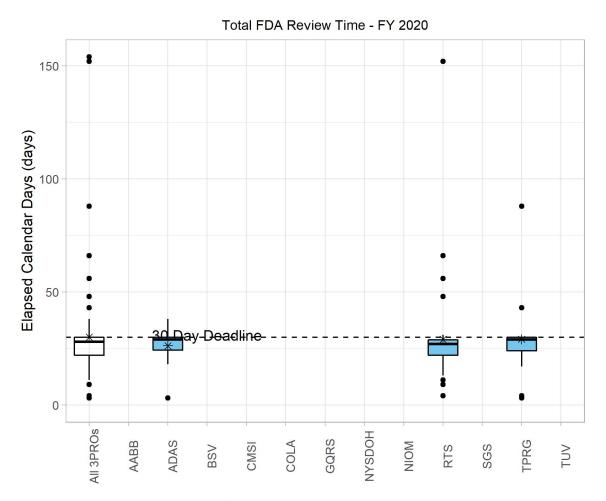
Third Party Review Organization

Figure 18

Page 23 of 60 www.fda.gov







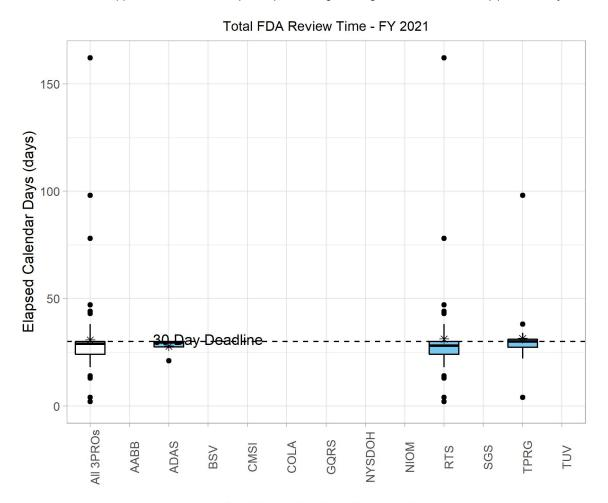
Third Party Review Organization

Figure 19

Page 24 of 60 www.fda.gov







Third Party Review Organization

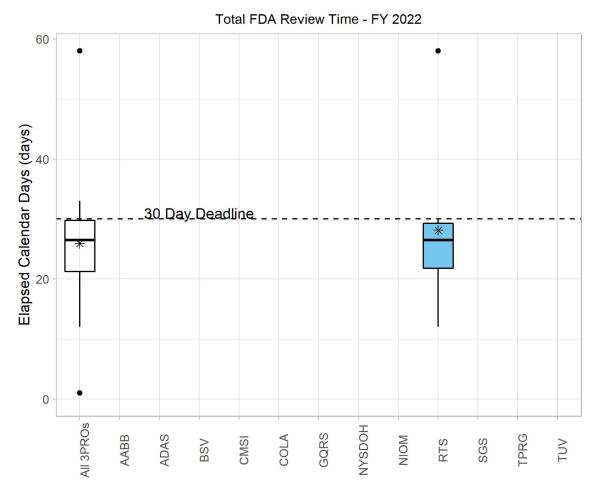
Figure 20

Page 25 of 60 www.fda.gov



Version 1 of FY2022, Q1

*As of August 13, 2021, Accelerated Device Approval Services, LLC (ADAS) is no longer recognized to conduct 510(k) Third Party Reviews



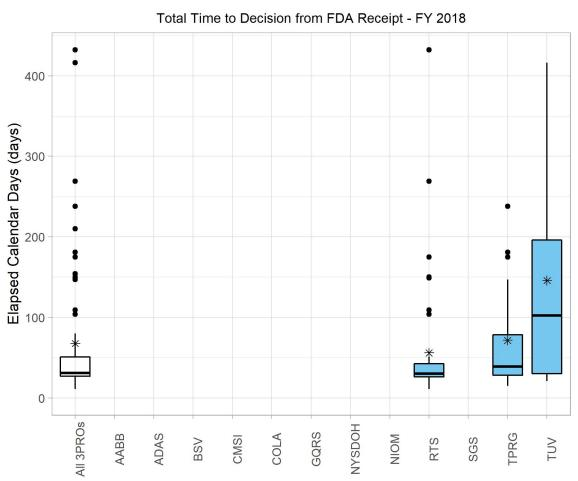
Third Party Review Organization

Figure 21

Page 26 of 60 www.fda.gov



Total Time to Decision from FDA Receipt
*As of August 13, 2021, Accelerated Device Approval Services, LLC (ADAS) is no longer recognized to conduct 510(k) Third Party Reviews



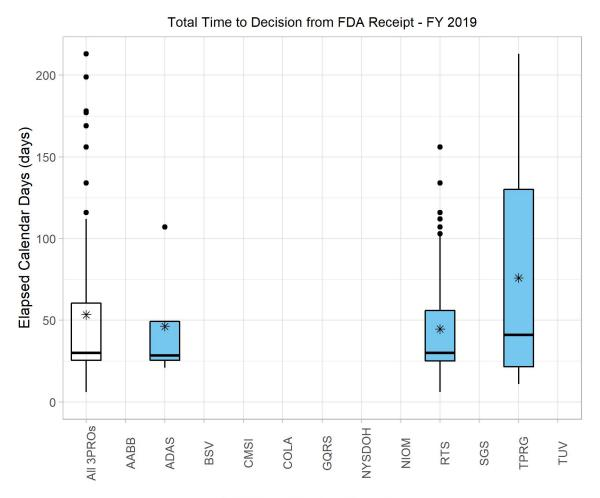
Third Party Review Organization

Figure 22

Page 27 of 60 www.fda.gov







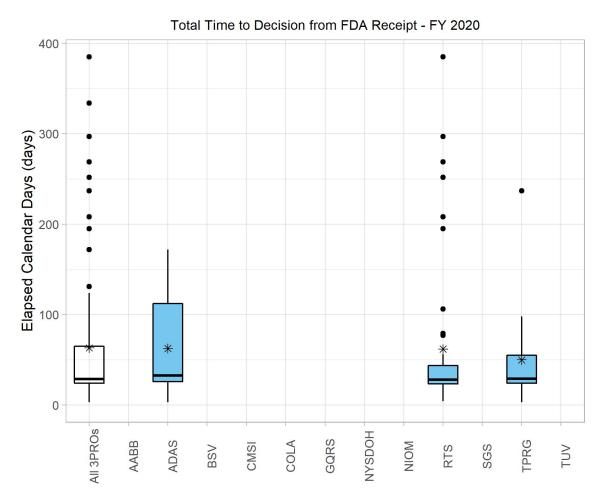
Third Party Review Organization

Figure 23

Page 28 of 60 www.fda.gov







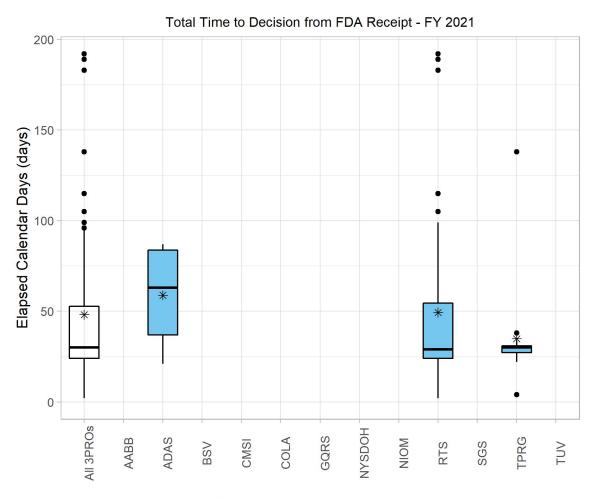
Third Party Review Organization

Figure 24

Page 29 of 60 www.fda.gov







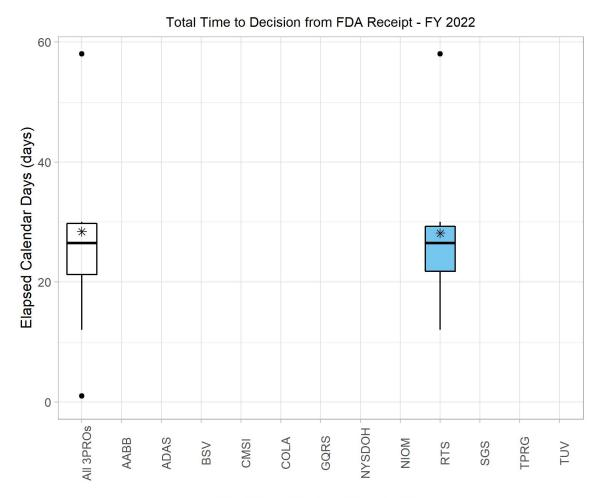
Third Party Review Organization

Figure 25

Page 30 of 60 www.fda.gov







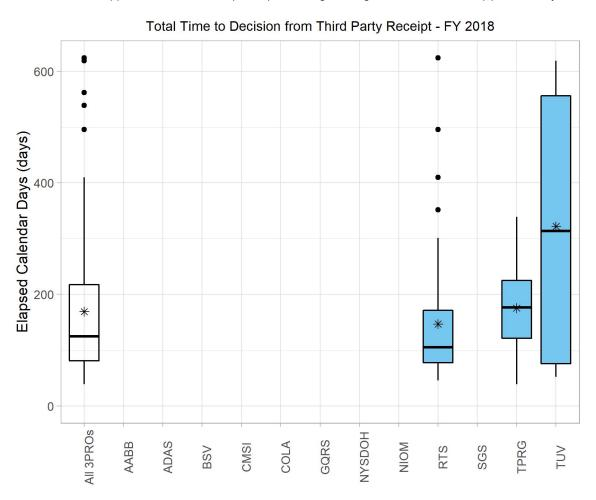
Third Party Review Organization

Figure 26

Page 31 of 60 www.fda.gov



Total Time to Decision from Third Party Receipt *As of August 13, 2021, Accelerated Device Approval Services, LLC (ADAS) is no longer recognized to conduct 510(k) Third Party Reviews



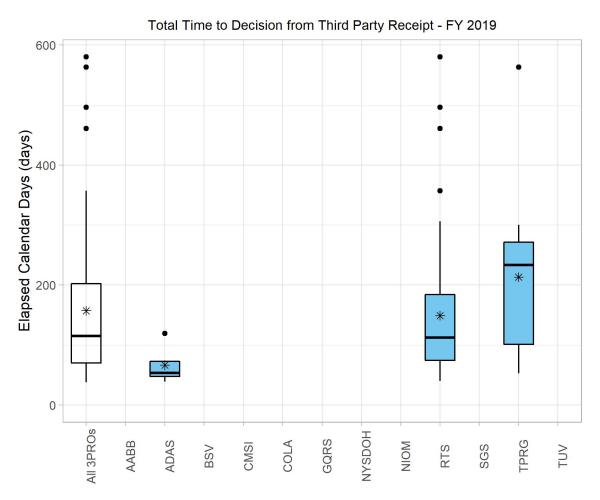
Third Party Review Organization

Figure 27

Page 32 of 60 www.fda.gov







Third Party Review Organization

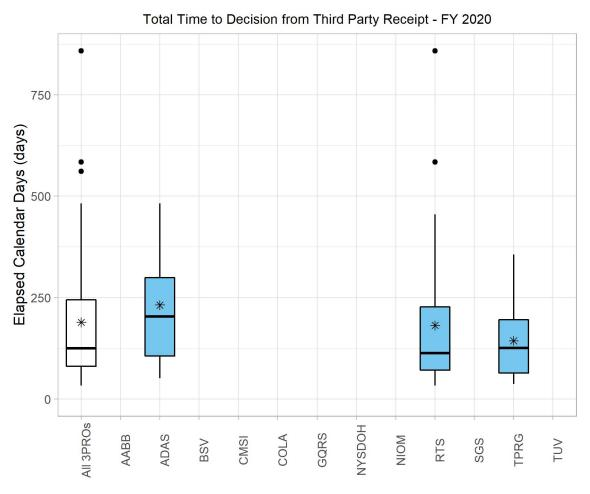
Figure 28

Page 33 of 60 www.fda.gov



Version 1 of FY2022, Q1

*As of August 13, 2021, Accelerated Device Approval Services, LLC (ADAS) is no longer recognized to conduct 510(k) Third Party Reviews



Third Party Review Organization

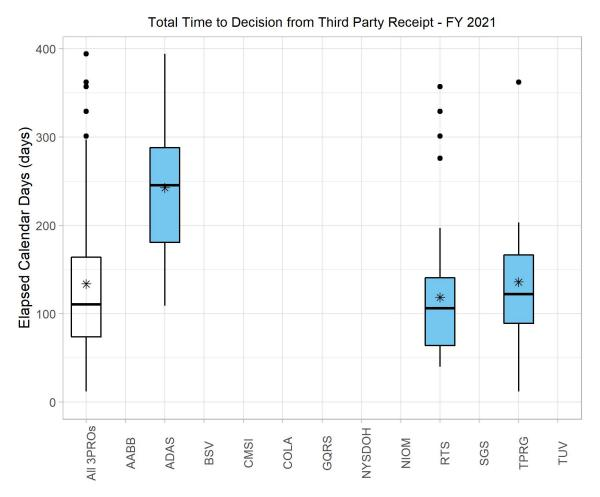
Figure 29

Page 34 of 60 www.fda.gov



Version 1 of FY2022, Q1

*As of August 13, 2021, Accelerated Device Approval Services, LLC (ADAS) is no longer recognized to conduct 510(k) Third Party Reviews



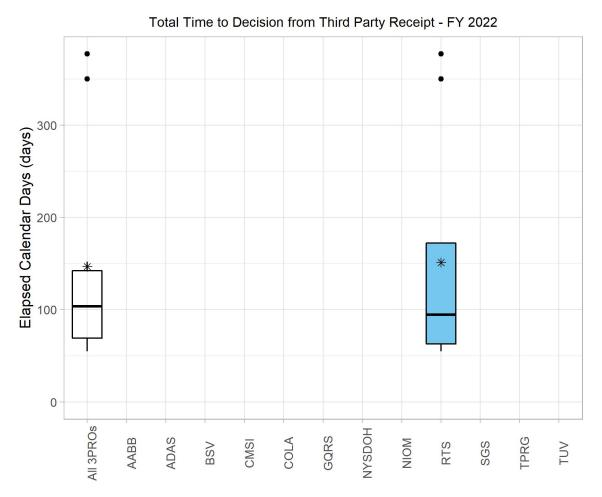
Third Party Review Organization

Figure 30

Page 35 of 60 www.fda.gov







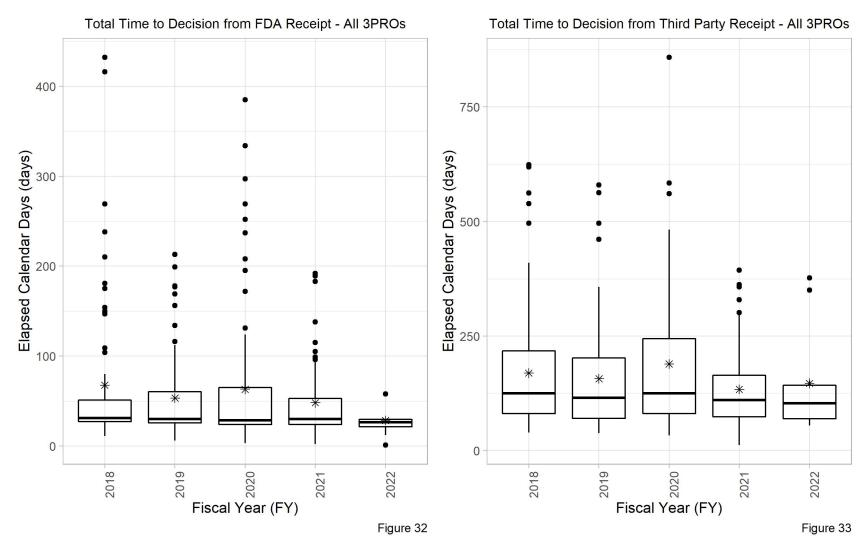
Third Party Review Organization

Figure 31

Page 36 of 60 www.fda.gov



All Third Party Review Organizations



Page 37 of 60 www.fda.gov

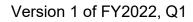




Table 1.1: Third Party 510(k) MDUFA IV Decision Performance Goals - All Third Party Review Organizations.

Performance Metric	FY2018	FY2019	FY2020	FY2021	FY2022
Total Third Party 510(k) Submissions Accepted	75	78	85	90	19
Non-MDUFA IV Final Decisions: Withdrawn or Deleted (%)	5 (7%)	7 (9%)	7 (8%)	11 (12%)	0 (0%)
MDUFA IV Final Decisions: SE or NSE (%)	70 (93%)	71 (91%)	78 (92%)	68 (76%)	10 (53%)
Pending Final Decision for less than 30 FDA days (%)	0 (0%)	0 (0%)	0 (0%)	8 (9%)	8 (42%)
Pending Final Decision for more than 30 FDA days (%)	0 (0%)	0 (0%)	0 (0%)	3 (3%)	1 (5%)
Current Performance: Third Party Submissions that received MDUFA IV Final Decisions (SE or NSE) within 30 FDA Days (%)	83%	86%	89%	83%	80%
Average Holds					
Third Party Submission with a Final Decision	75	78	85	79	10
Total # Requests for Additional Information (Holds)	43	34	30	37	1
Average # Requests for Additional Information per Submission	0.57	0.44	0.35	0.47	0.1
Third Party Recommendation and Final Decision Agreement					
Third Party Submissions with a Final Decision	75	78	85	79	10
Third Party SE Recommendations	75	78	85	79	10
Third Party NSE Recommendations	0	0	0	0	0
Third Party SE Recommendations with a Final Decision	75	78	85	79	10
MDUFA IV Final Decision					
SE	69	69	74	67	10
NSE	1	2	4	1	0
Non-MDUFA IV Final Decision					
Withdrawn	3	5	6	11	0
Deleted	2	2	1	0	0
Third Party NSE Recommendations with a Final Decision	0	0	0	0	0
MDUFA IV Final Decision					
SE	0	0	0	0	0
NSE	0	0	0	0	0
Non-MDUFA IV Final Decision					
Withdrawn	0	0	0	0	0
Deleted	0	0	0	0	0

Page 38 of 60 www.fda.gov

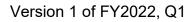




Table 1.2: Third Party 510(k) MDUFA IV Decision Performance Goals - All Third Party Review Organizations.

Performance Metric	FY2018	FY2019	FY2020	FY2021	FY2022	
Average Initial Third Party Review Time (Calendar Days)	102	104	126	85	119	
25th Percentile Initial Third Party Review Time	39	34	45	40	34	
50th Percentile Initial Third Party Review Time	70	64	82	69	71	
75th Percentile Initial Third Party Review Time	119	146	137	95	151	
Maximum Initial Third Party Review Time	594	565	817	336	338	
Average Third Party Hold Time (Calendar Days)	36	24	34	18	3	
25th Percentile Third Party Hold Time	0	0	0	0	0	
50th Percentile Third Party Hold Time	7	0	0	0	0	
75th Percentile Third Party Hold Time	23	31	36	22	0	
Maximum Third Party Hold Time	352	170	358	162	25	
Average Total Third Party Review Time (Calendar Days)	138	127	159	103	121	
25th Percentile Total Third Party Review Time	54	49	52	55	34	
50th Percentile Total Third Party Review Time	97	90	103	80	77	
75th Percentile Total Third Party Review Time	189	172 206 12		121	151	
Maximum Total Third Party Review Time	594 565 83		836	357	338	
Average Total FDA Review Time (Calendar Days)	32	31	31	31 26		
25th Percentile Total FDA Review Time	24	24	22	24	21	
50th Percentile Total FDA Review Time	28	28	28	29	27	
75th Percentile Total FDA Review Time	30	30	30	30	30	
Maximum Total FDA Review Time	98	108	154	162	58	
Average Total Time to Decision from FDA Receipt (Calendar Days)	68	54	64	49	29	
25th Percentile Total TTD from FDA Receipt	27	26	24	24	21	
50th Percentile Total TTD from FDA Receipt	31	30	29	30	27	
75th Percentile Total TTD from FDA Receipt	51	61	68	55	30	
Maximum Total TTD from FDA Receipt	432	213	385	192	58	
Average Total Time to Decision from Third Party Receipt (Calendar Days)	170	158	190	134	147	
25th Percentile Total TTD from Third Party Receipt	81	70	80	74	74 63	
50th Percentile Total TTD from Third Party Receipt	125	115	125	5 111 104		
75th Percentile Total TTD from Third Party Receipt	218	202	249	164	152	
Maximum Total TTD from Third Party Receipt	624	580	858	394	377	

Page 39 of 60 www.fda.gov



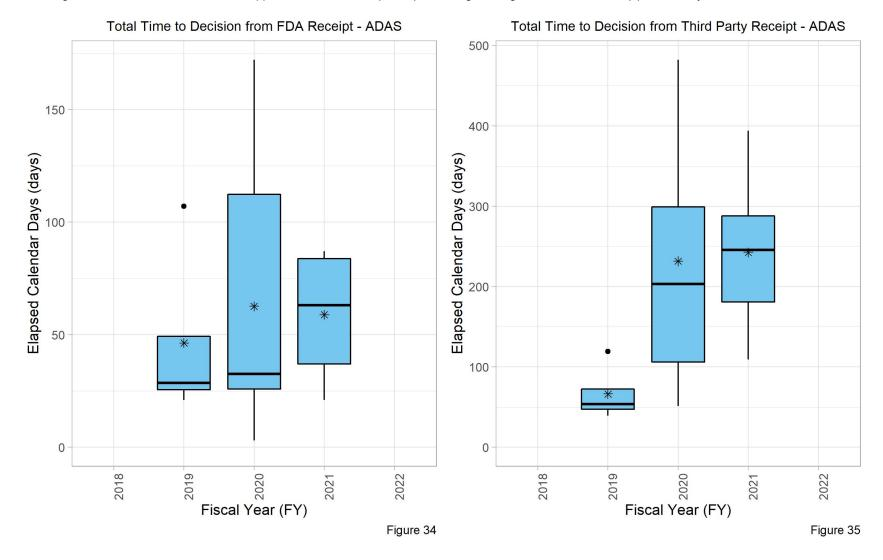
AABB (AABB)

This Third Party Review Organization had fewer than 5 completed submissions for each Fiscal Year in the current reporting period.

Page 40 of 60 www.fda.gov



Accelerated Device Approval Services (ADAS) *As of August 13, 2021, Accelerated Device Approval Services, LLC (ADAS) is no longer recognized to conduct 510(k) Third Party Reviews



Page **41** of **60** www.fda.gov

Version 1 of FY2022, Q1



Table 2.1: Third Party 510(k) MDUFA IV Decision Performance Goals - Accelerated Device Approval Services (ADAS).

*As of August 13, 2021, Accelerated Device Approval Services, LLC (ADAS) is no longer recognized to conduct 510(k) Third Party Reviews

Performance Metric	FY2018	FY2019	FY2020	FY2021	FY2022
Total Third Party 510(k) Submissions Accepted		6	19	16	
Non-MDUFA IV Final Decisions: Withdrawn or Deleted (%)		2 (33%)	3 (16%)	9 (56%)	
MDUFA IV Final Decisions: SE or NSE (%)		4 (67%)	16 (84%)	6 (38%)	
Pending Final Decision for less than 30 FDA days (%)		0 (0%)	0 (0%)	1 (6%)	
Pending Final Decision for more than 30 FDA days (%)		0 (0%)	0 (0%)	0 (0%)	
Current Performance: Third Party Submissions that received MDUFA IV Final Decisions (SE or NSE) within 30 FDA Days (%)		100%	94%	100%	
Average Holds					
Third Party Submission with a Final Decision		6	19	15	
Total # Requests for Additional Information (Holds)		2	10	11	
Average # Requests for Additional Information per Submission		0.33	0.53	0.73	
Third Party Recommendation and Final Decision Agreement					
Third Party Submissions with a Final Decision		6	19	15	
Third Party SE Recommendations		6	19	15	
Third Party NSE Recommendations		0	0	0	
Third Party SE Recommendations with a Final Decision		6	19	15	
MDUFA IV Final Decision					
SE		4	14	6	
NSE		0	2	0	
Non-MDUFA IV Final Decision					
Withdrawn		2	3	9	
Deleted		0	0	0	
Third Party NSE Recommendations with a Final Decision		0	0	0	
MDUFA IV Final Decision					
SE		0	0	0	
NSE		0	0	0	
Non-MDUFA IV Final Decision					
Withdrawn		0	0	0	
Deleted		0	0	0	

Page 42 of 60 www.fda.gov



Version 1 of FY2022, Q1

Table 2.2: Third Party 510(k) MDUFA IV Decision Performance Goals - Accelerated Device Approval Services (ADAS). *As of August 13, 2021, Accelerated Device Approval Services, LLC (ADAS) is no longer recognized to conduct 510(k) Third Party Reviews

Performance Metric	FY2018	FY2019	FY2020	FY2021	FY2022
Average Initial Third Party Review Time (Calendar Days)		20	169	179	
25th Percentile Initial Third Party Review Time		15	78	143	
50th Percentile Initial Third Party Review Time		19	107	186	
75th Percentile Initial Third Party Review Time		25	222	220	
Maximum Initial Third Party Review Time		30	462	300	
Average Third Party Hold Time (Calendar Days)		20	37	31	
25th Percentile Third Party Hold Time		0	0	3	
50th Percentile Third Party Hold Time		0	3	35	
75th Percentile Third Party Hold Time		39	85	56	
Maximum Third Party Hold Time		78	134	57	
Average Total Third Party Review Time (Calendar Days)		40	205	210	
25th Percentile Total Third Party Review Time		19	86	143	
50th Percentile Total Third Party Review Time		25	173	215	
75th Percentile Total Third Party Review Time		60	292	268	
Maximum Total Third Party Review Time		90	462	357	
Average Total FDA Review Time (Calendar Days)		27	27	28	
25th Percentile Total FDA Review Time		24	24	27	
50th Percentile Total FDA Review Time		28	29	30	
75th Percentile Total FDA Review Time		30	30	30	
Maximum Total FDA Review Time		30	38	30	
Average Total Time to Decision from FDA Receipt (Calendar Days)		47	63	59	
25th Percentile Total TTD from FDA Receipt		24	25	33	
50th Percentile Total TTD from FDA Receipt		29	33	63	
75th Percentile Total TTD from FDA Receipt		69	113	86	
Maximum Total TTD from FDA Receipt		107	172	87	
Average Total Time to Decision from Third Party Receipt (Calendar Days)		67	232	243	
25th Percentile Total TTD from Third Party Receipt		45	103	164	
50th Percentile Total TTD from Third Party Receipt		54	203	246	
75th Percentile Total TTD from Third Party Receipt		88	327	297	
Maximum Total TTD from Third Party Receipt		119	482	394	

Page **43** of **60** www.fda.gov



BeanStock Ventures (BSV)

This Third Party Review Organization had fewer than 5 completed submissions for each Fiscal Year in the current reporting period.

Page 44 of 60 www.fda.gov



Center for Measurement Standards of Industrial (CMSI)

This Third Party Review Organization had fewer than 5 completed submissions for each Fiscal Year in the current reporting period.

Page 45 of 60 www.fda.gov

Version 1 of FY2022, Q1



COLA, Inc. (COLA)

This Third Party Review Organization had fewer than 5 completed submissions for each Fiscal Year in the current reporting period.

Page 46 of 60 www.fda.gov



Global Quality and Regulatory Services (GQRS)

This Third Party Review Organization had fewer than 5 completed submissions for each Fiscal Year in the current reporting period.

Page 47 of 60 www.fda.gov



New York State Department of Health (NYSDOH)

This Third Party Review Organization had fewer than 5 completed submissions for each Fiscal Year in the current reporting period.

Page 48 of 60 www.fda.gov



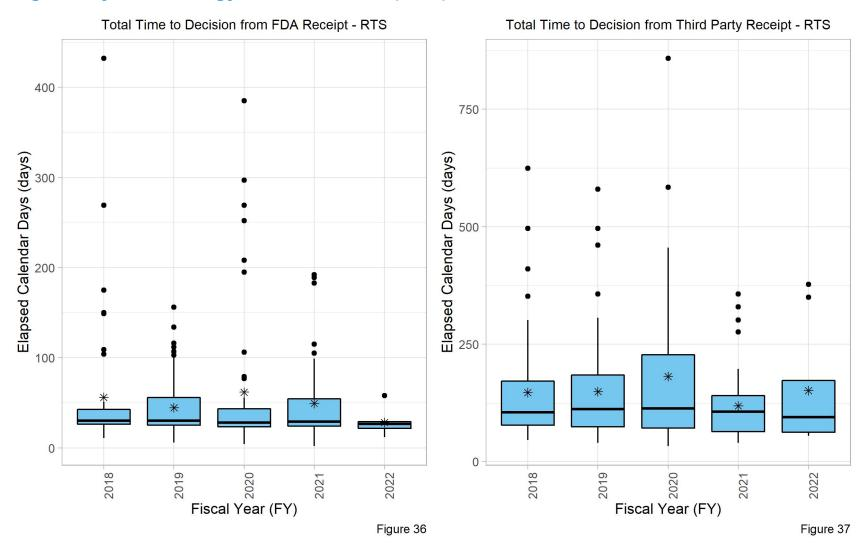
Nordic Institute of Dental Materials (NIOM)

This Third Party Review Organization had fewer than 5 completed submissions for each Fiscal Year in the current reporting period.

Page 49 of 60 www.fda.gov



Regulatory Technology Services, LLC (RTS)



Page 50 of 60 www.fda.gov






Table 3.1: Third Party 510(k) MDUFA IV Decision Performance Goals - Regulatory Technology Services, LLC (RTS).

Performance Metric	FY2018	FY2019	FY2020	FY2021	FY2022
Total Third Party 510(k) Submissions Accepted	49	56	49	57	16
Non-MDUFA IV Final Decisions: Withdrawn or Deleted (%)	3 (6%)	3 (5%)	3 (6%)	1 (2%)	0 (0%)
MDUFA IV Final Decisions: SE or NSE (%)	46 (94%)	53 (95%)	46 (94%)	47 (82%)	8 (50%)
Pending Final Decision for less than 30 FDA days (%)	0 (0%)	0 (0%)	0 (0%)	6 (11%)	7 (44%)
Pending Final Decision for more than 30 FDA days (%)	0 (0%)	0 (0%)	0 (0%)	3 (5%)	1 (6%)
Current Performance: Third Party Submissions that received MDUFA IV Final Decisions (SE or NSE) within 30 FDA Days (%)	85%	89%	90%	81%	88%
Average Holds					
Third Party Submission with a Final Decision	49	56	49	48	8
Total # Requests for Additional Information (Holds)	27	23	13	22	0
Average # Requests for Additional Information per Submission	0.55	0.41	0.27	0.46	0
Third Party Recommendation and Final Decision Agreement					
Third Party Submissions with a Final Decision	49	56	49	48	8
Third Party SE Recommendations	49	56	49	48	8
Third Party NSE Recommendations	0	0	0	0	0
Third Party SE Recommendations with a Final Decision	49	56	49	48	8
MDUFA IV Final Decision					
SE	46	52	45	46	8
NSE	0	1	1	1	0
Non-MDUFA IV Final Decision					
Withdrawn	3	2	2	1	0
Deleted	0	1	1	0	0
Third Party NSE Recommendations with a Final Decision	0	0	0	0	0
MDUFA IV Final Decision					
SE	0	0	0	0	0
NSE	0	0	0	0	0
Non-MDUFA IV Final Decision					
Withdrawn	0	0	0	0	0
Deleted	0	0	0	0	0

Page 51 of 60 www.fda.gov






Table 3.2: Third Party 510(k) MDUFA IV Decision Performance Goals - Regulatory Technology Services, LLC (RTS).

Performance Metric	FY2018	FY2019	FY2020	FY2021	FY2022
Average Initial Third Party Review Time (Calendar Days)	91	105	120	69	123
25th Percentile Initial Third Party Review Time	38	35	42	40	34
50th Percentile Initial Third Party Review Time	59	64	62	63	71
75th Percentile Initial Third Party Review Time	102	148	108	82	203
Maximum Initial Third Party Review Time	594	565	817	336	338
Average Third Party Hold Time (Calendar Days)	25	15	33	19	0
25th Percentile Third Party Hold Time	0	0	0	0	0
50th Percentile Third Party Hold Time	3	0	0	0	0
75th Percentile Third Party Hold Time	16	23	12	21	0
Maximum Third Party Hold Time	352	78	358	162	0
Average Total Third Party Review Time (Calendar Days)	116	120	153	88	123
25th Percentile Total Third Party Review Time	52	49	46	47	34
50th Percentile Total Third Party Review Time	76	89	86	78	71
75th Percentile Total Third Party Review Time	140	155	202	107	203
Maximum Total Third Party Review Time	594	565	836	336	338
Average Total FDA Review Time (Calendar Days)	32	30	29	9 32 29	
25th Percentile Total FDA Review Time	24	24	22	24	22
50th Percentile Total FDA Review Time	28	28	27	28	27
75th Percentile Total FDA Review Time	30	30	29	30	30
Maximum Total FDA Review Time	98	108	152	162	58
Average Total Time to Decision from FDA Receipt (Calendar Days)	56	45	62	50	29
25th Percentile Total TTD from FDA Receipt	26	25	23	24	22
50th Percentile Total TTD from FDA Receipt	30	30	28	29	27
75th Percentile Total TTD from FDA Receipt	43	56	44	55	30
Maximum Total TTD from FDA Receipt	432	156	385	192	58
Average Total Time to Decision from Third Party Receipt (Calendar Days)	147	149	182	119	152
25th Percentile Total TTD from Third Party Receipt	77	74	70	64	63
50th Percentile Total TTD from Third Party Receipt	105	112	113	106	95
75th Percentile Total TTD from Third Party Receipt	172	184	230	141	232
Maximum Total TTD from Third Party Receipt	624	580	858	357	377

Page 52 of 60 www.fda.gov



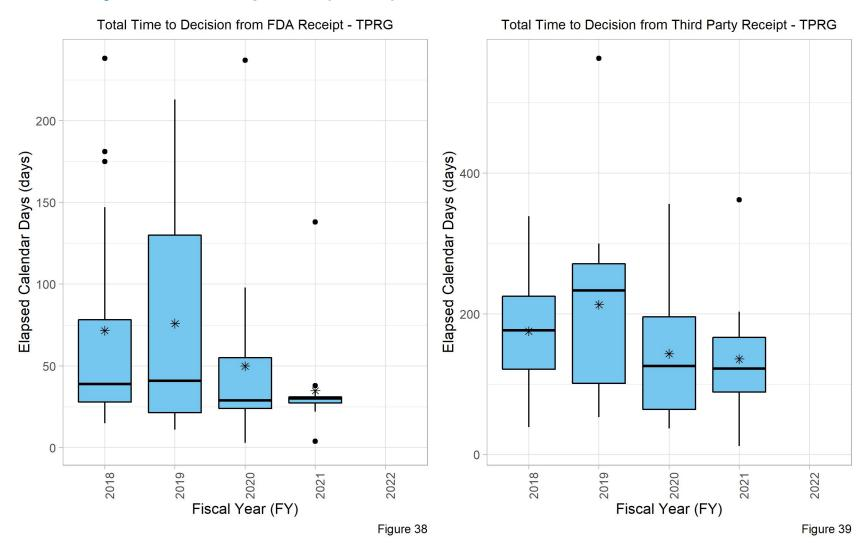
SGS North America (SGS)

This Third Party Review Organization had fewer than 5 completed submissions for each Fiscal Year in the current reporting period.

Page 53 of 60 www.fda.gov



Third Party Review Group, LLC (TPRG)



Page 54 of 60 www.fda.gov






Table 4.1: Third Party 510(k) MDUFA IV Decision Performance Goals - Third Party Review Group, LLC (TPRG).

Performance Metric	FY2018	FY2019	FY2020	FY2021	FY2022
Total Third Party 510(k) Submissions Accepted	19	13	16	14	
Non-MDUFA IV Final Decisions: Withdrawn or Deleted (%)	1 (5%)	2 (15%)	1 (6%)	1 (7%)	
MDUFA IV Final Decisions: SE or NSE (%)	18 (95%)	11 (85%)	15 (94%)	12 (86%)	
Pending Final Decision for less than 30 FDA days (%)	0 (0%)	0 (0%)	0 (0%)	1 (7%)	
Pending Final Decision for more than 30 FDA days (%)	0 (0%)	0 (0%)	0 (0%)	0 (0%)	
Current Performance: Third Party Submissions that received MDUFA IV Final Decisions (SE or NSE) within 30 FDA Days (%)	89%	64%	87%	75%	
Average Holds					
Third Party Submission with a Final Decision	19	13	16	13	
Total # Requests for Additional Information (Holds)	11	7	6	1	
Average # Requests for Additional Information per Submission	0.58	0.54	0.38	0.08	
Third Party Recommendation and Final Decision Agreement					
Third Party Submissions with a Final Decision	19	13	16	13	
Third Party SE Recommendations	19	13	16	13	
Third Party NSE Recommendations	0	0	0	0	
Third Party SE Recommendations with a Final Decision	19	13	16	13	
MDUFA IV Final Decision					
SE	18	10	14	12	
NSE	0	1	1	0	
Non-MDUFA IV Final Decision					
Withdrawn	0	1	1	1	
Deleted	1	1	0	0	
Third Party NSE Recommendations with a Final Decision	0	0	0	0	
MDUFA IV Final Decision					
SE	0	0	0	0	
NSE	0	0	0	0	
Non-MDUFA IV Final Decision					
Withdrawn	0	0	0	0	
Deleted	0	0	0	0	

Page 55 of 60 www.fda.gov






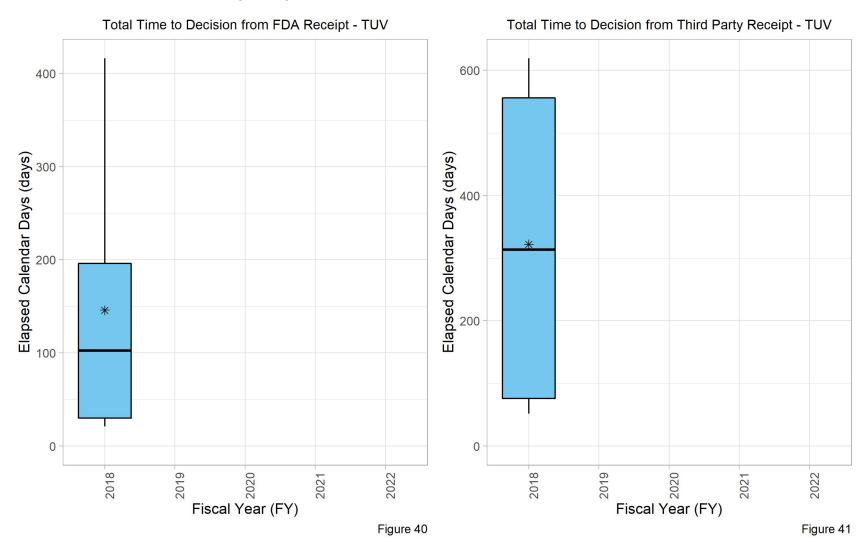
Table 4.2: Third Party 510(k) MDUFA IV Decision Performance Goals - Third Party Review Group, LLC (TPRG).

Performance Metric	FY2018	FY2019	FY2020	FY2021	FY2022
Average Initial Third Party Review Time (Calendar Days)	104	137	94	101	
25th Percentile Initial Third Party Review Time	76	58	39	47	
50th Percentile Initial Third Party Review Time	100	77	86	69	
75th Percentile Initial Third Party Review Time	126	215	132	128	
Maximum Initial Third Party Review Time	219	386	246	333	
Average Third Party Hold Time (Calendar Days)	44	41	21	4	
25th Percentile Third Party Hold Time	0	0	0	0	
50th Percentile Third Party Hold Time	10	10	0	0	
75th Percentile Third Party Hold Time	54	61	25	0	
Maximum Third Party Hold Time	184	161	149	40	
Average Total Third Party Review Time (Calendar Days)	147	178	114	105	
25th Percentile Total Third Party Review Time	99	72	45	60	
50th Percentile Total Third Party Review Time	148	203	96	73	
75th Percentile Total Third Party Review Time	198	237	166	128	
Maximum Total Third Party Review Time	285	473	268	333	
Average Total FDA Review Time (Calendar Days)	29	35	30	32	
25th Percentile Total FDA Review Time	24	19	24	26	
50th Percentile Total FDA Review Time	28	29	29	30	
75th Percentile Total FDA Review Time	30	46	30	32	
Maximum Total FDA Review Time	54	90	88	98	
Average Total Time to Decision from FDA Receipt (Calendar Days)	72	76	50	35	
25th Percentile Total TTD from FDA Receipt	28	22	24	26	
50th Percentile Total TTD from FDA Receipt	39	41	29	30	
75th Percentile Total TTD from FDA Receipt	80	130	55	32	
Maximum Total TTD from FDA Receipt	238	213	237	138	
Average Total Time to Decision from Third Party Receipt (Calendar Days)	176	213	144	136	
25th Percentile Total TTD from Third Party Receipt	119	101	64	86	
50th Percentile Total TTD from Third Party Receipt	177	233	126	122	
75th Percentile Total TTD from Third Party Receipt	227	271	196	169	
Maximum Total TTD from Third Party Receipt	339	563	356	362	

Page 56 of 60 www.fda.gov



TUV SUD America Inc. (TUV)



Page 57 of 60 www.fda.gov






Table 5.1: Third Party 510(k) MDUFA IV Decision Performance Goals - TUV SUD America Inc. (TUV).

Performance Metric	FY2018	FY2019	FY2020	FY2021	FY2022
Total Third Party 510(k) Submissions Accepted	7				
Non-MDUFA IV Final Decisions: Withdrawn or Deleted (%)	1 (14%)				
MDUFA IV Final Decisions: SE or NSE (%)	6 (86%)				
Pending Final Decision for less than 30 FDA days (%)	0 (0%)				
Pending Final Decision for more than 30 FDA days (%)	0 (0%)				
Current Performance: Third Party Submissions that received MDUFA IV Final Decisions (SE or NSE) within 30 FDA Days (%)	50%				
Average Holds					
Third Party Submission with a Final Decision	7				
Total # Requests for Additional Information (Holds)	5				
Average # Requests for Additional Information per Submission	0.71				
Third Party Recommendation and Final Decision Agreement					
Third Party Submissions with a Final Decision	7				
Third Party SE Recommendations	7				
Third Party NSE Recommendations	0				
Third Party SE Recommendations with a Final Decision	7				
MDUFA IV Final Decision					
SE	5				
NSE	1				
Non-MDUFA IV Final Decision					
Withdrawn	0				
Deleted	1				
Third Party NSE Recommendations with a Final Decision	0				
MDUFA IV Final Decision					
SE	0				
NSE	0				
Non-MDUFA IV Final Decision					
Withdrawn	0				
Deleted	0				

Page 58 of 60 www.fda.gov






Table 5.2: Third Party 510(k) MDUFA IV Decision Performance Goals - TUV SUD America Inc. (TUV).

Performance Metric	FY2018	FY2019	FY2020	FY2021	FY2022
Average Initial Third Party Review Time (Calendar Days)	177				
25th Percentile Initial Third Party Review Time	31				
50th Percentile Initial Third Party Review Time	106				
75th Percentile Initial Third Party Review Time	385				
Maximum Initial Third Party Review Time	409				
Average Third Party Hold Time (Calendar Days)	101				
25th Percentile Third Party Hold Time	0				
50th Percentile Third Party Hold Time	69				
75th Percentile Third Party Hold Time	122				
Maximum Third Party Hold Time	341				
Average Total Third Party Review Time (Calendar Days)	277				
25th Percentile Total Third Party Review Time	42				
50th Percentile Total Third Party Review Time	276				
75th Percentile Total Third Party Review Time	502				
Maximum Total Third Party Review Time	531				
Average Total FDA Review Time (Calendar Days)	46				
25th Percentile Total FDA Review Time	23				
50th Percentile Total FDA Review Time	34				
75th Percentile Total FDA Review Time	75				
Maximum Total FDA Review Time	88				
Average Total Time to Decision from FDA Receipt (Calendar Days)	146				
25th Percentile Total TTD from FDA Receipt	23				
50th Percentile Total TTD from FDA Receipt	103				
75th Percentile Total TTD from FDA Receipt	210				
Maximum Total TTD from FDA Receipt	416				
Average Total Time to Decision from Third Party Receipt (Calendar Days)	322				
25th Percentile Total TTD from Third Party Receipt	72				
50th Percentile Total TTD from Third Party Receipt	314				
75th Percentile Total TTD from Third Party Receipt	562				
Maximum Total TTD from Third Party Receipt	619				

Page 59 of 60 www.fda.gov

Version 1 of FY2022, Q1



Change Log

Date	Description
2018-January	Initial Report
2018-October	Added new 3PRO - ADAS
2018-October	Added boxplot legend
2019-January	Added new 3PRO - BDC
2019-January	Updated timeline graphic
2019-January	Added reporting by Fiscal Year and plots for individual 3PROs
2019-February-14	Process change for new second hold policy requiring concurrence from the 510(k) Third Party FDA staff. This change may affect Average Holds and the rate of NSE decisions.
2019-April	Added cumulative submission count graph
2019-April	Clarified definitions to state reporting is for MDUFA decisions (SE or NSE)
2020-July	Added new 3PRO - COLA
2021-January	Added new 3PROs - BSV and SGS
2021-April	Name change for BDC to GQRS
2021-August	As of August 13, 2021, Accelerated Device Approval Services, LLC (ADAS) is no longer recognized to conduct 510(k) Third Party Reviews
2022-January	FY 2022 reporting information and graphics are incorporated

Page 60 of 60 www.fda.gov