Third Party Review Organization Performance Report

Table of Contents

Introduction and Review Timeline Description	. 2
Definitions	. 4
Names of Third Party Review Organizations	. 6
Third Party Performance Data	. 7
Initial Third Party Review Time	. 7
Third Party Hold Time	11
Total Third Party Review Time	
Total FDA Review Time	19
Total Time to Decision from FDA Receipt	23
Total Time to Decision from Third Party Receipt	27
All Third Party Review Organizations	31
AABB (AABB)	34
Accelerated Device Approval Services (ADAS)	35
BeanStock Ventures (BSV)	38
Biomarkers and Diagnostics Consulting, LLC (BDC)	39
Center for Measurement Standards of Industrial (CMSI)	40
COLA, Inc. (COLA)	41
New York State Department of Health (NYSDOH)	12
Nordic Institute of Dental Materials (NIOM)	43
Regulatory Technology Services, LLC (RTS)	14
SGS North America (SGS)	47
Third Party Review Group, LLC (TPRG)	48
TUV SUD America Inc. (TUV)	51
Change Log	54



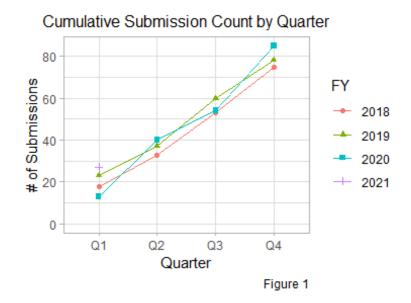


Introduction and Review Timeline Description

The Accredited Persons Program was created by the FDA Modernization Act of 1997 (FDAMA) to improve the efficiency and timeliness of FDA's 510(k) process. Under the program, FDA accredits Third Parties (Accredited Persons) that are authorized to conduct the primary review of 510(k)s for eligible devices. Under MDUFA IV, the FDA committed to publishing the performance of individual accredited Third Parties with at least five completed submissions on the Web (e.g., average number of holds, average time to final decision). A summary of Third Party Performance Metrics will be posted on a quarterly basis. This report contains data from FY 2018, Q1 through FY 2021, Q1 (October 1, 2017 through December 31, 2020). The number of Third Party Review Organizations with at least 5 completed submissions for each Fiscal Year is shown below:

FY2018FY2019FY2020FY2021FY202233310

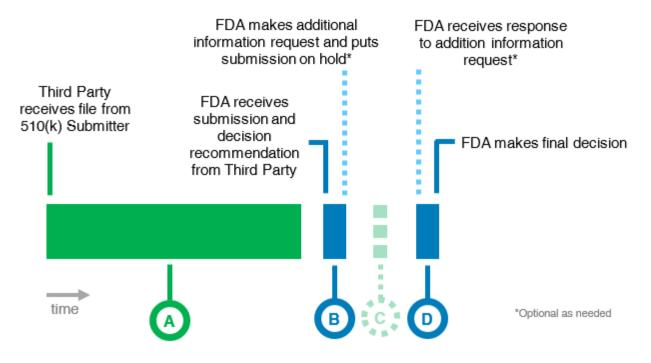
The cumulative number of Third Party 510(k) submissions accepted by Quarter for each Fiscal Year is shown below:





A Third Party 510(k) submission goes through four different stages before a final decision is made by FDA.

- Stage A The Third Party receives the file from the 510(k) Submitter, reviews the file, and sends the file and its decision recommendation to FDA.
- Stage B FDA reviews the submission to ensure that the Third Party has submitted all the information needed to make a final decision. If more information is needed, FDA makes a request of additional information, notifies the Third Party, and puts the submission on hold.
- Stage C (Optional) The Third Party reviews FDA's request for additional information and notifies the 510(k) submitter. The Third Party responds to FDA's deficiencies, updating the review memo and submission as necessary. The submission is considered on hold until FDA receives a complete response to its request for additional information.
- Stage D FDA reviews the additional information and makes a final decision.





Definitions

1) Initial Third Party Review Time:

- = Date FDA receives Third Party submission
- Date Third Party receives the file from the 510(k) Submitter

Elapsed time in days for the Third Party to review the 510(k) Submitter's file and determine its decision recommendation for a final MDUFA IV decision (SE or NSE). The elapsed time includes the time needed for the 510(k) Submitter to resolve deficiencies. The Third Party provides the Submitter's file, its associated Third Party review documentation and its decision recommendation to FDA.

2) Third Party Hold Time:

= Date FDA receives response to request for additional information

- Date FDA makes decision to put submission on hold

Elapsed time in days for the Third Party to respond to a request for additional information from FDA for a final MDUFA IV decision (SE or NSE). If the Third Party does not receive a request for additional information, *Third Party Hold Time* is set to 0 days. If the file is placed on hold more than once, this is the total number of days the file has been on hold.

3) Total Third Party Review Time:

= Initial Third Party Review Time + Third Party Hold Time

Elapsed time in days for a Third Party to review a file from a 510(k) Submitter, including the time it is on hold for a final MDUFA IV decision (SE or NSE).

4) Total FDA Review Time:

= Date FDA makes Final Decision - Date FDA receives Third Party Submission

- Third Party Hold Time

Elapsed time in days for FDA to provide a final MDUFA IV decision (SE or NSE) to a Third Party submission. By statute, FDA must provide a final MDUFA IV decision in 30 days. *Total FDA Review Time* does not include the number of days that a submission is on hold waiting for additional information from the Third Party.

5) Total Time to Decision from FDA Receipt:

= Total FDA Review Time + Third Party Hold Time

Elapsed time in days between FDA's receipt of a Third Party submission and FDA's final MDUFA IV decision (SE or NSE). *Total Time to Decision from FDA Receipt* includes *Third Party Hold Time*, while *Total FDA Review Time* does not. For non-Third Party files, *Total Time to Decision from FDA Receipt* is called Total Time to Decision (TTD).



6) Total Time to Decision from Third Party Receipt:

= Total Third Party Review Time + Total FDA Review Time

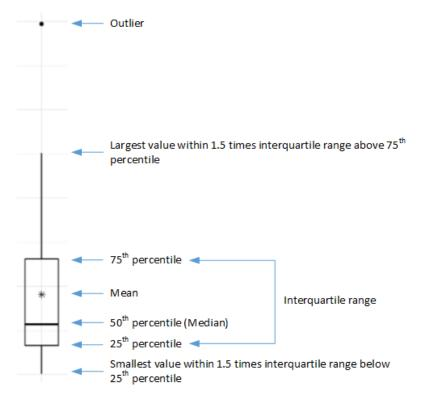
Elapsed time in days for FDA and a Third Party to provide a final MDUFA IV decision (SE or NSE) to a submitter. *Total Time to Decision from Third Party Receipt* spans the entire lifecycle of a TP submission.



Names of Third Party Review Organizations

	· · · · · · · · · · · · · · · · · · ·
All 3PROs	All Third Party Review Organizations
AABB	AABB
ADAS	Accelerated Device Approval Services
BSV	BeanStock Ventures
BDC	Biomarkers and Diagnostics Consulting, LLC
CMSI	Center for Measurement Standards of Industrial
COLA	COLA, Inc.
NYSDOH	New York State Department of Health
NIOM	Nordic Institute of Dental Materials
RTS	Regulatory Technology Services, LLC
SGS	SGS North America
TPRG	Third Party Review Group, LLC
TUV	TUV SUD America Inc.

Box Plot Legend:



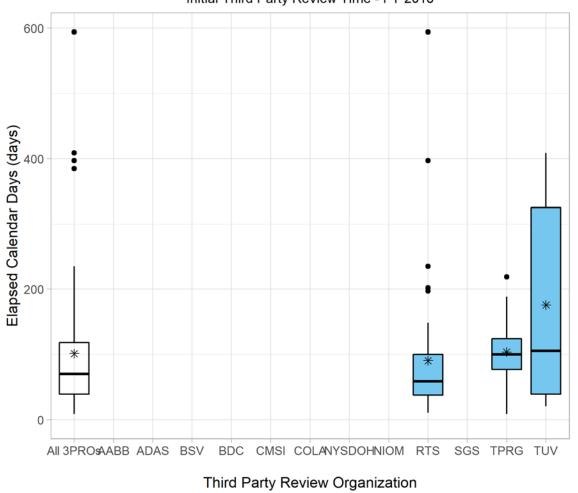
Box Plot Sources:

Tukey (John W. Tukey (1977). Exploratory Data Analysis. Addison-Wesley.)

H. Wickham. ggplot2: Elegant Graphics for Data Analysis. Springer-Verlag New York, 2016.

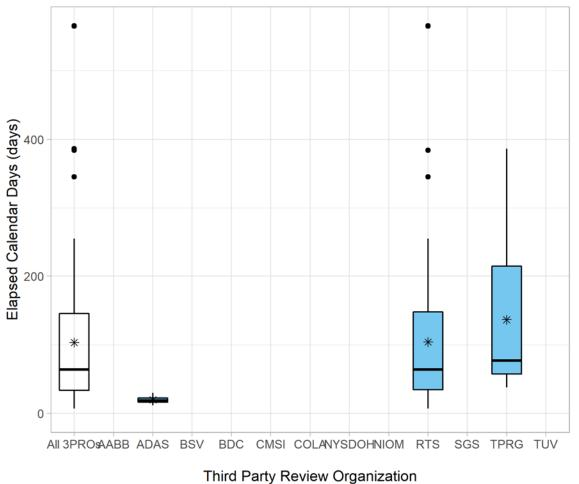
Version 1 of FY2021, Q1 <u>Third Party Performance Data</u>

Initial Third Party Review Time



Initial Third Party Review Time - FY 2018

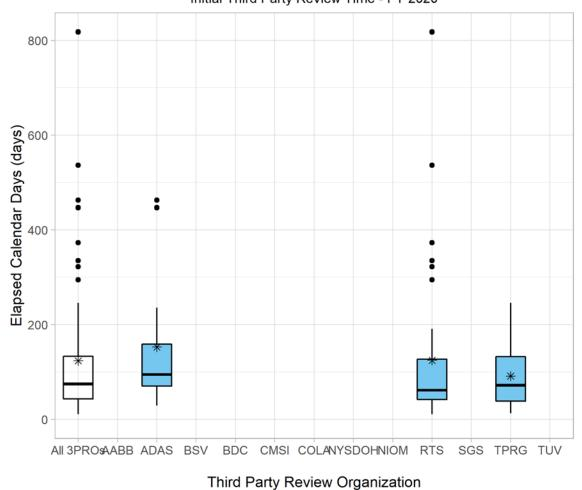
Figure 2



Initial Third Party Review Time - FY 2019

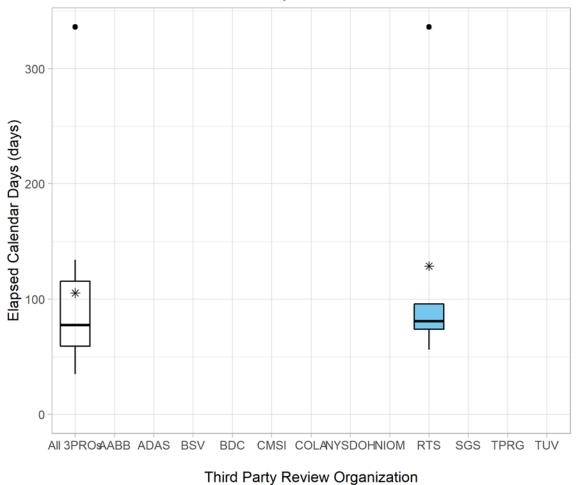
Figure 3





Initial Third Party Review Time - FY 2020

Figure 4

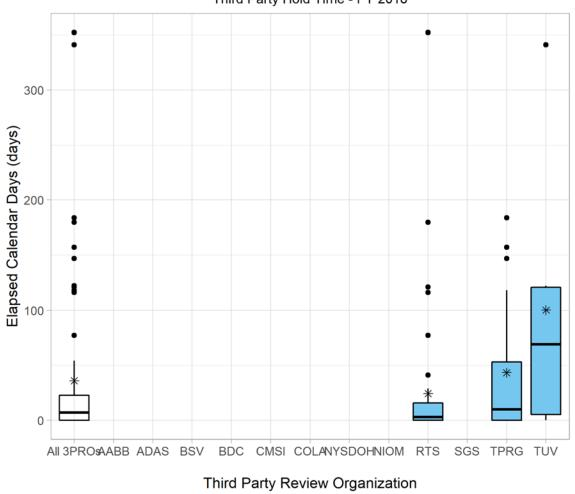


Initial Third Party Review Time - FY 2021

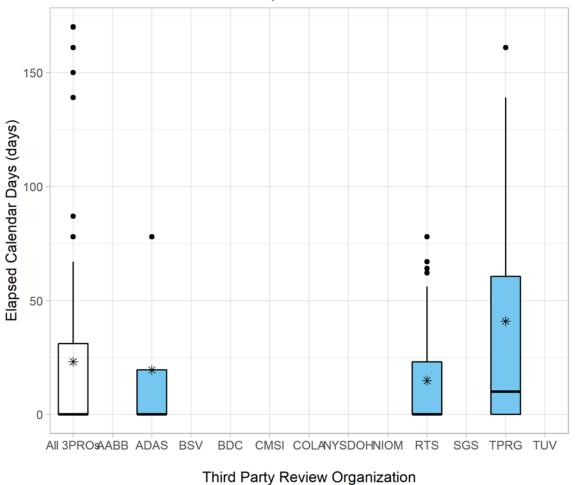
Figure 5



Third Party Hold Time

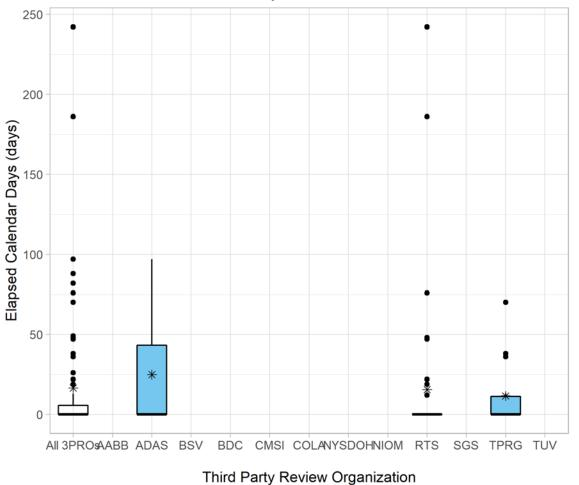


Third Party Hold Time - FY 2018



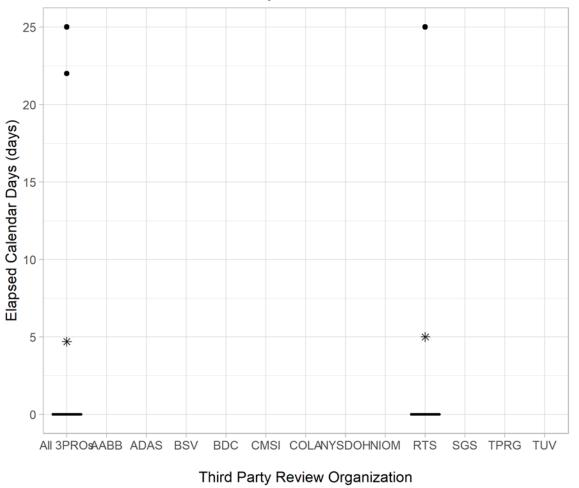
Third Party Hold Time - FY 2019

Figure 7



Third Party Hold Time - FY 2020

Figure 8

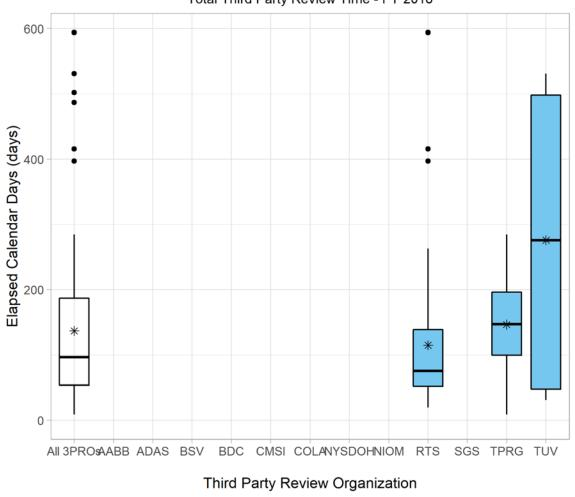


Third Party Hold Time - FY 2021

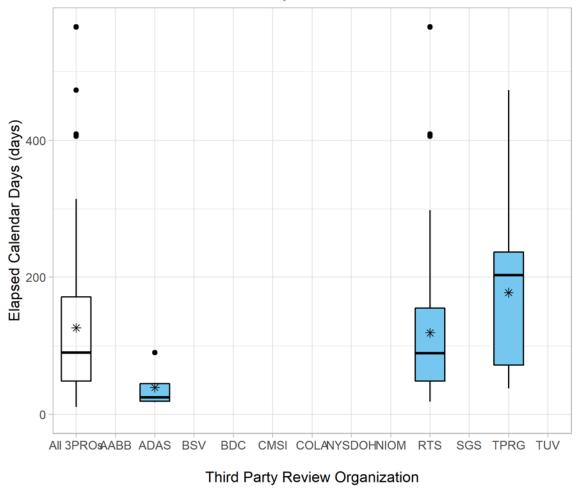
Figure 9



Total Third Party Review Time

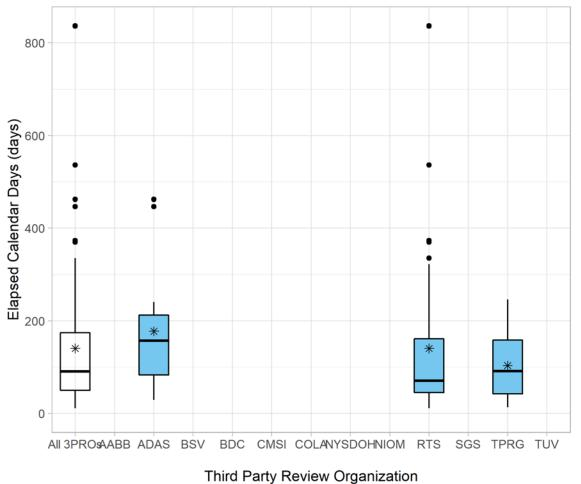


Total Third Party Review Time - FY 2018



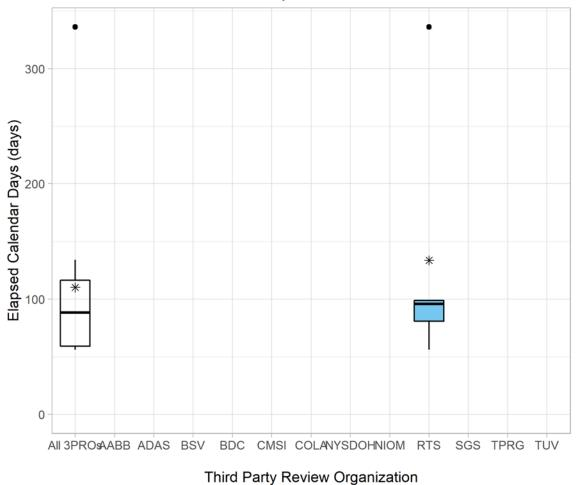
Total Third Party Review Time - FY 2019

Figure 11



Total Third Party Review Time - FY 2020

Figure 12

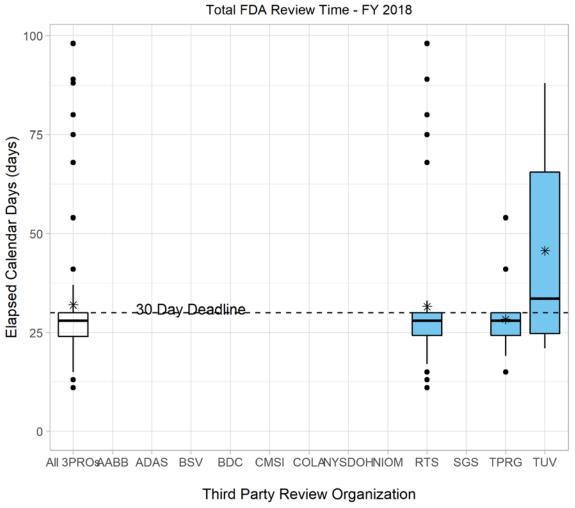


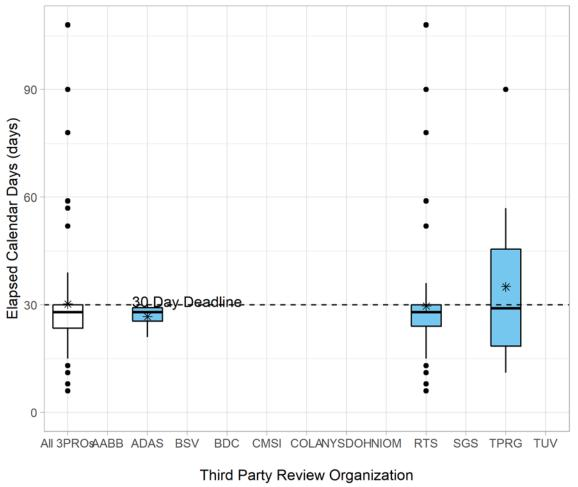
Total Third Party Review Time - FY 2021

Figure 13



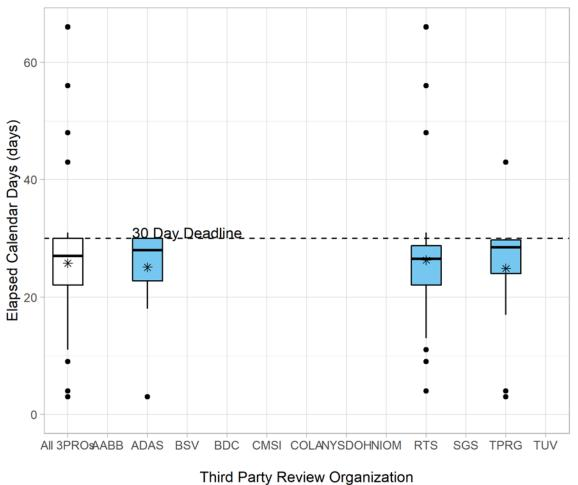
Total FDA Review Time





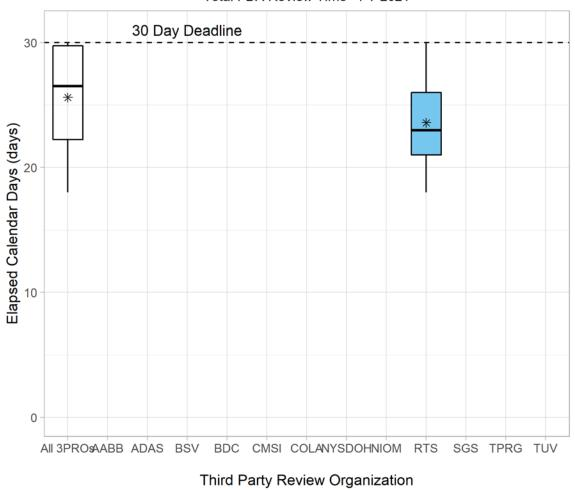
Total FDA Review Time - FY 2019

Figure 15



Total FDA Review Time - FY 2020

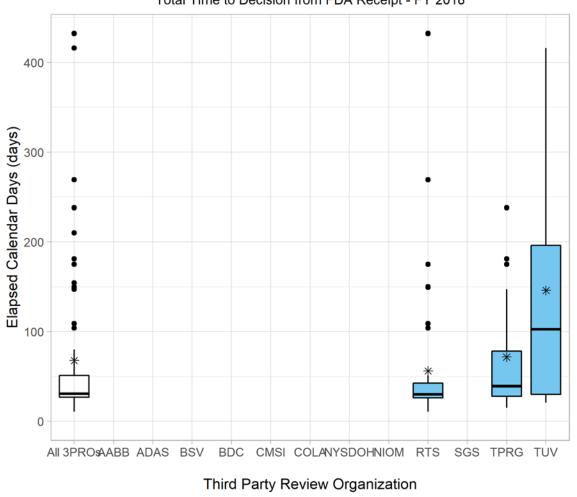
Figure 16



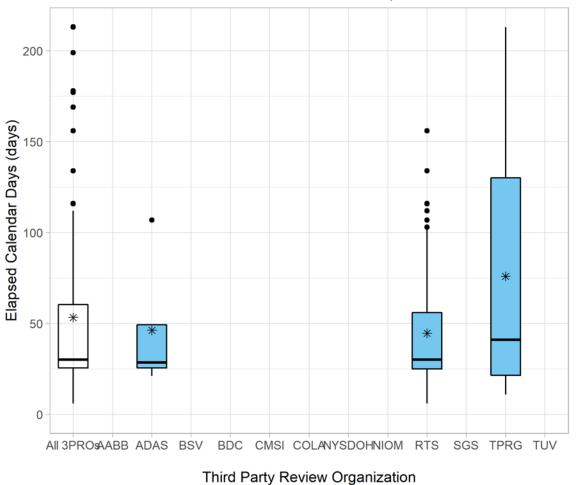
Total FDA Review Time - FY 2021

Figure 17

Total Time to Decision from FDA Receipt

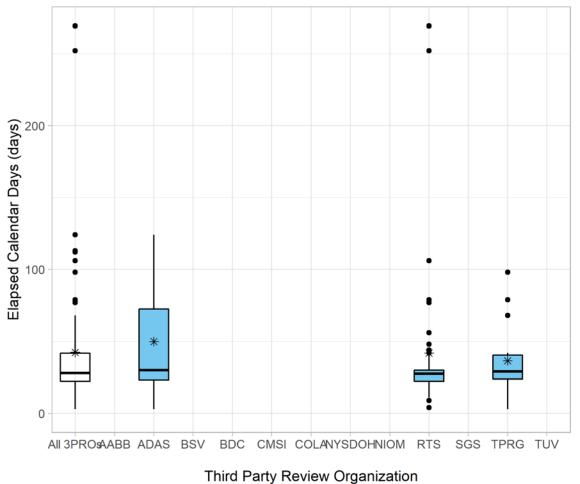


Total Time to Decision from FDA Receipt - FY 2018

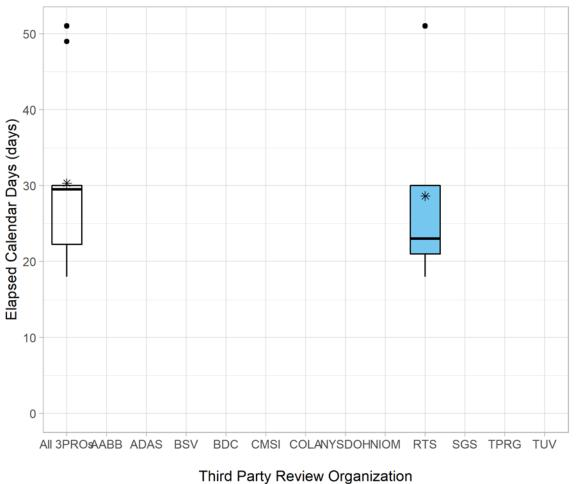


Total Time to Decision from FDA Receipt - FY 2019





Total Time to Decision from FDA Receipt - FY 2020



Total Time to Decision from FDA Receipt - FY 2021

Total Time to Decision from Third Party Receipt

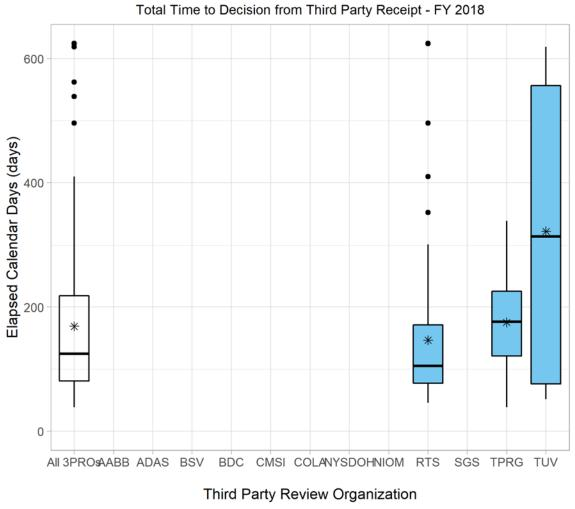
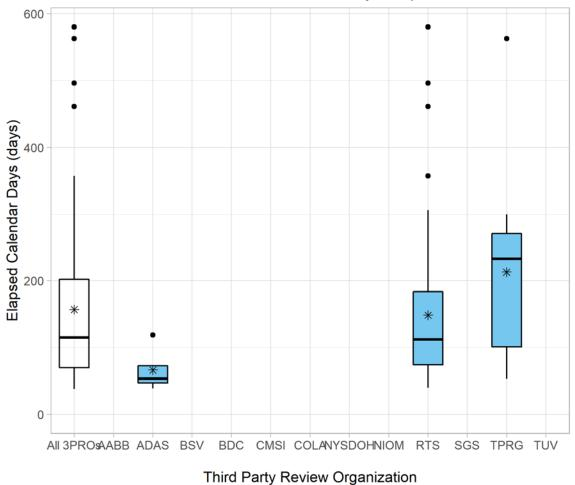
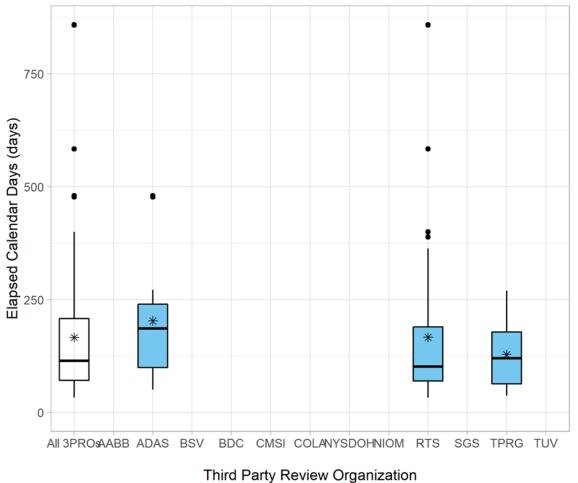


Figure 22



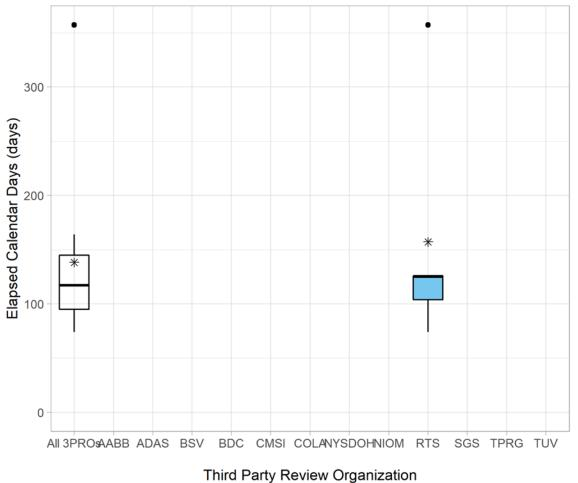
Total Time to Decision from Third Party Receipt - FY 2019

Figure 23



Total Time to Decision from Third Party Receipt - FY 2020

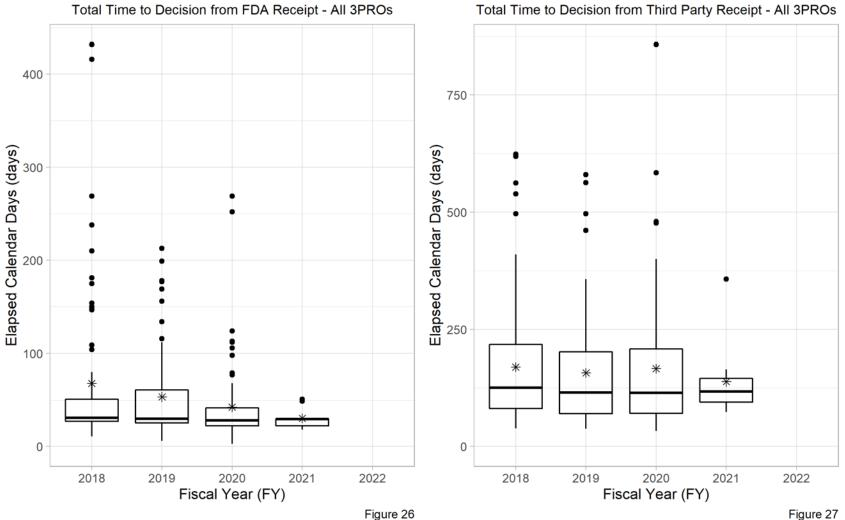
Figure 24



Total Time to Decision from Third Party Receipt - FY 2021

Figure 25

All Third Party Review Organizations



Page 31 of 54

 Table 1.1: Third Party 510(k) MDUFA IV Decision Performance Goals - All Third Party Review Organizations.

Performance Metric	FY2018	FY2019	FY2020	FY2021	FY2022
Total Third Party 510(k) Submissions Accepted	75	78	85	27	
Non-MDUFA IV Final Decisions: Withdrawn or Deleted (%)	5 (7%)	7 (9%)	4 (5%)	0 (0%)	
MDUFA IV Final Decisions: SE or NSE (%)	70 (93%)	71 (91%)	70 (82%)	10 (37%)	
Pending Final Decision for less than 30 FDA days (%)	0 (0%)	0 (0%)	8 (9%)	16 (59%)	
Pending Final Decision for more than 30 FDA days (%)	0 (0%)	0 (0%)	3 (4%)	1 (4%)	
Current Performance: Third Party Submissions that received MDUFA IV Final Decisions (SE or NSE) within 30 FDA Days (%)	83%	86%	93%	100%	
Average Holds					
Third Party Submission with a Final Decision	75	78	74	10	
Total # Requests for Additional Information (Holds)	43	34	19	2	
Average # Requests for Additional Information per Submission	0.57	0.44	0.26	0.2	
Third Party Recommendation and Final Decision Agreement					
Third Party Submissions with a Final Decision	75	78	74	10	
Third Party SE Recommendations	75	78	74	10	
Third Party NSE Recommendations	0	0	0	0	
Third Party SE Recommendations with a Final Decision	75	78	74	10	
MDUFA IV Final Decision					
SE	69	69	68	10	
NSE	1	2	2	0	
Non-MDUFA IV Final Decision					
Withdrawn	3	5	4	0	
Deleted	2	2	0	0	
Third Party NSE Recommendations with a Final Decision	0	0	0	0	
MDUFA IV Final Decision					
SE	0	0	0	0	
NSE	0	0	0	0	
Non-MDUFA IV Final Decision					
Withdrawn	0	0	0	0	
Deleted	0	0	0	0	

 Table 1.2: Third Party 510(k) MDUFA IV Decision Performance Goals - All Third Party Review Organizations.

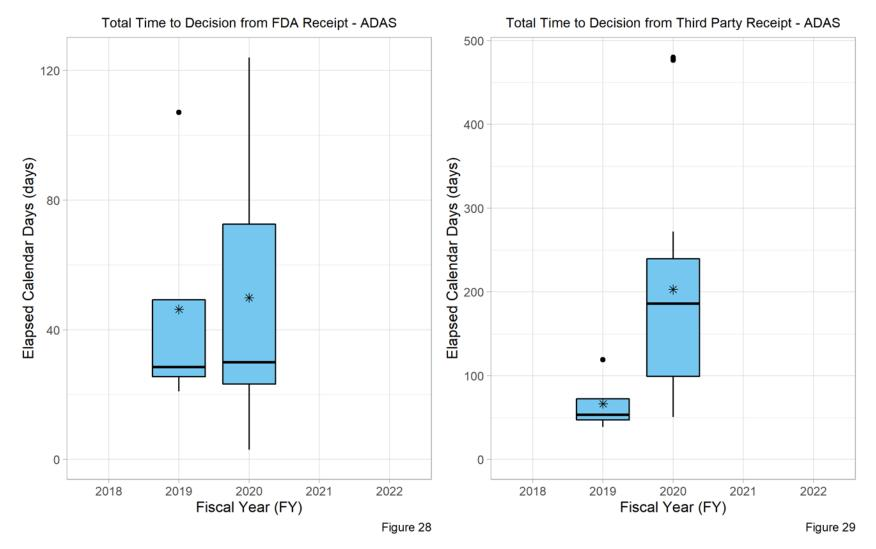
Performance Metric	FY2018	FY2019	FY2020	FY2021	FY2022
Average Initial Third Party Review Time (Calendar Days)	102	104	124	106	
25th Percentile Initial Third Party Review Time	39	34	43	58	
50th Percentile Initial Third Party Review Time	70	64	75	78	
75th Percentile Initial Third Party Review Time	119	146	133	122	
Maximum Initial Third Party Review Time	594	565	817	336	
Average Third Party Hold Time (Calendar Days)	36	24	17	5	
25th Percentile Third Party Hold Time	0	0	0	0	
50th Percentile Third Party Hold Time	7	0	0	0	
75th Percentile Third Party Hold Time	23	31	6	0	
Maximum Third Party Hold Time	352	170	242	25	
Average Total Third Party Review Time (Calendar Days)	138	127	141	111	
25th Percentile Total Third Party Review Time	54	49	50	58	
50th Percentile Total Third Party Review Time	97	90	91	89	
75th Percentile Total Third Party Review Time	189	172	176	122	
Maximum Total Third Party Review Time	594	565	836	336	
Average Total FDA Review Time (Calendar Days)	32	31	26	26	
25th Percentile Total FDA Review Time	24	24	22	22	
50th Percentile Total FDA Review Time	28	28	27	27	
75th Percentile Total FDA Review Time	30	30	30	30	
Maximum Total FDA Review Time	98	108	66	30	
Average Total Time to Decision from FDA Receipt (Calendar Days)	68	54	43	31	
25th Percentile Total TTD from FDA Receipt	27	26	22	22	
50th Percentile Total TTD from FDA Receipt	31	30	28	30	
75th Percentile Total TTD from FDA Receipt	51	61	42	30	
Maximum Total TTD from FDA Receipt	432	213	269	51	
Average Total Time to Decision from Third Party Receipt (Calendar Days)	170	158	167	139	
25th Percentile Total TTD from Third Party Receipt	81	70	70	92	
50th Percentile Total TTD from Third Party Receipt	125	115	114	117	
75th Percentile Total TTD from Third Party Receipt	218	202	209	151	
Maximum Total TTD from Third Party Receipt	624	580	858	357	



AABB (AABB)

This Third Party Review Organization had fewer than 5 completed submissions for each Fiscal Year in the current reporting period.

Accelerated Device Approval Services (ADAS)



Performance Metric	FY2018	FY2019	FY2020	FY2021	FY2022
Total Third Party 510(k) Submissions Accepted		6	19		
Non-MDUFA IV Final Decisions: Withdrawn or Deleted (%)		2 (33%)	1 (5%)		
MDUFA IV Final Decisions: SE or NSE (%)		4 (67%)	14 (74%)		
Pending Final Decision for less than 30 FDA days (%)		0 (0%)	3 (16%)		
Pending Final Decision for more than 30 FDA days (%)		0 (0%)	1 (5%)		
Current Performance: Third Party Submissions that received MDUFA IV Final Decisions (SE or NSE) within 30 FDA Days (%)		100%	100%		
Average Holds					
Third Party Submission with a Final Decision		6	15		
Total # Requests for Additional Information (Holds)		2	6		
Average # Requests for Additional Information per Submission		0.33	0.4		
Third Party Recommendation and Final Decision Agreement					
Third Party Submissions with a Final Decision		6	15		
Third Party SE Recommendations		6	15		
Third Party NSE Recommendations		0	0		
Third Party SE Recommendations with a Final Decision		6	15		
MDUFA IV Final Decision					
SE		4	14		
NSE		0	0		
Non-MDUFA IV Final Decision					
Withdrawn		2	1		
Deleted		0	0		
Third Party NSE Recommendations with a Final Decision		0	0		
MDUFA IV Final Decision					
SE		0	0		
NSE		0	0		
Non-MDUFA IV Final Decision					
Withdrawn		0	0		
Deleted		0	0		

Table 2.2: Third Party 510(k) MDUFA IV Decision Performance Goals - Accelerate	ed Device Approval Services (ADAS).
--	-------------------------------------

Performance Metric	FY2018	FY2019	FY2020	FY2021	FY2022
Average Initial Third Party Review Time (Calendar Days)		20	153		
25th Percentile Initial Third Party Review Time		15	63		
50th Percentile Initial Third Party Review Time		19	95		
75th Percentile Initial Third Party Review Time		25	170		
Maximum Initial Third Party Review Time		30	462		
Average Third Party Hold Time (Calendar Days)		20	25		
25th Percentile Third Party Hold Time		0	0		
50th Percentile Third Party Hold Time		0	0		
75th Percentile Third Party Hold Time		39	49		
Maximum Third Party Hold Time		78	97		
Average Total Third Party Review Time (Calendar Days)		40	178		
25th Percentile Total Third Party Review Time		19	79		
50th Percentile Total Third Party Review Time		25	157		
75th Percentile Total Third Party Review Time		60	222		
Maximum Total Third Party Review Time		90	462		
Average Total FDA Review Time (Calendar Days)		27	26		
25th Percentile Total FDA Review Time		24	22		
50th Percentile Total FDA Review Time		28	28		
75th Percentile Total FDA Review Time		30	30		
Maximum Total FDA Review Time		30	30		
Average Total Time to Decision from FDA Receipt (Calendar Days)		47	50		
25th Percentile Total TTD from FDA Receipt		24	22		
50th Percentile Total TTD from FDA Receipt		29	30		
75th Percentile Total TTD from FDA Receipt		69	78		
Maximum Total TTD from FDA Receipt		107	124		
Average Total Time to Decision from Third Party Receipt (Calendar Days)		67	203		
25th Percentile Total TTD from Third Party Receipt		45	96		
50th Percentile Total TTD from Third Party Receipt		54	186		
75th Percentile Total TTD from Third Party Receipt		88	249		
Maximum Total TTD from Third Party Receipt		119	480		

BeanStock Ventures (BSV)



Biomarkers and Diagnostics Consulting, LLC (BDC)



Center for Measurement Standards of Industrial (CMSI)



COLA, Inc. (COLA)



New York State Department of Health (NYSDOH)



Nordic Institute of Dental Materials (NIOM)



Regulatory Technology Services, LLC (RTS)

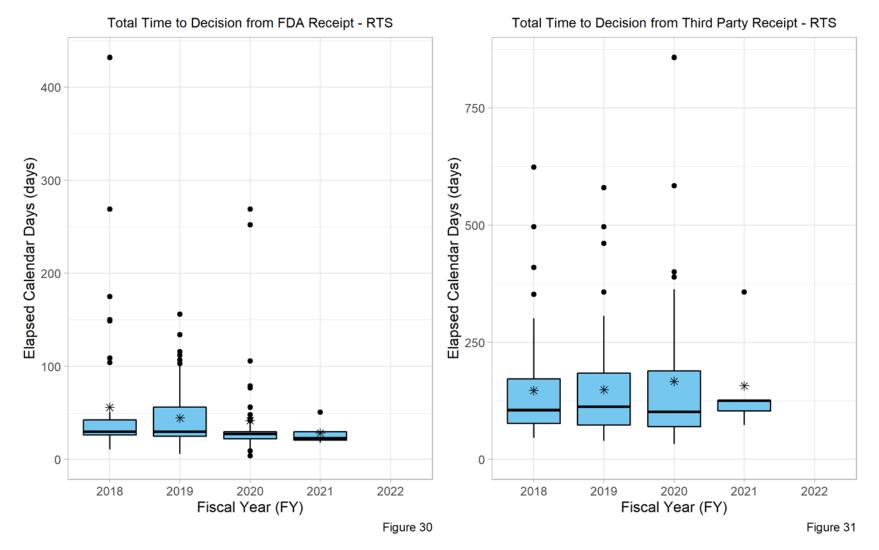


Table 3.1: Third Party 510(k) MDUFA IV Decision Performance Goals - Regulatory Technology Services, LLC (RTS).

Performance Metric	FY2018	FY2019	FY2020	FY2021	FY2022
Total Third Party 510(k) Submissions Accepted	49	56	49	13	
Non-MDUFA IV Final Decisions: Withdrawn or Deleted (%)	3 (6%)	3 (5%)	2 (4%)	0 (0%)	
MDUFA IV Final Decisions: SE or NSE (%)	46 (94%)	53 (95%)	42 (86%)	5 (38%)	
Pending Final Decision for less than 30 FDA days (%)	0 (0%)	0 (0%)	4 (8%)	7 (54%)	
Pending Final Decision for more than 30 FDA days (%)	0 (0%)	0 (0%)	1 (2%)	1 (8%)	
Current Performance: Third Party Submissions that received MDUFA IV Final Decisions (SE or NSE) within 30 FDA Days (%)	85%	89%	91%	100%	
Average Holds					
Third Party Submission with a Final Decision	49	56	44	5	
Total # Requests for Additional Information (Holds)	27	23	8	1	
Average # Requests for Additional Information per Submission	0.55	0.41	0.18	0.2	
Third Party Recommendation and Final Decision Agreement					
Third Party Submissions with a Final Decision	49	56	44	5	
Third Party SE Recommendations	49	56	44	5	
Third Party NSE Recommendations	0	0	0	0	
Third Party SE Recommendations with a Final Decision	49	56	44	5	
MDUFA IV Final Decision					
SE	46	52	41	5	
NSE	0	1	1	0	
Non-MDUFA IV Final Decision					
Withdrawn	3	2	2	0	
Deleted	0	1	0	0	
Third Party NSE Recommendations with a Final Decision	0	0	0	0	
MDUFA IV Final Decision					
SE	0	0	0	0	
NSE	0	0	0	0	
Non-MDUFA IV Final Decision					
Withdrawn	0	0	0	0	
Deleted	0	0	0	0	

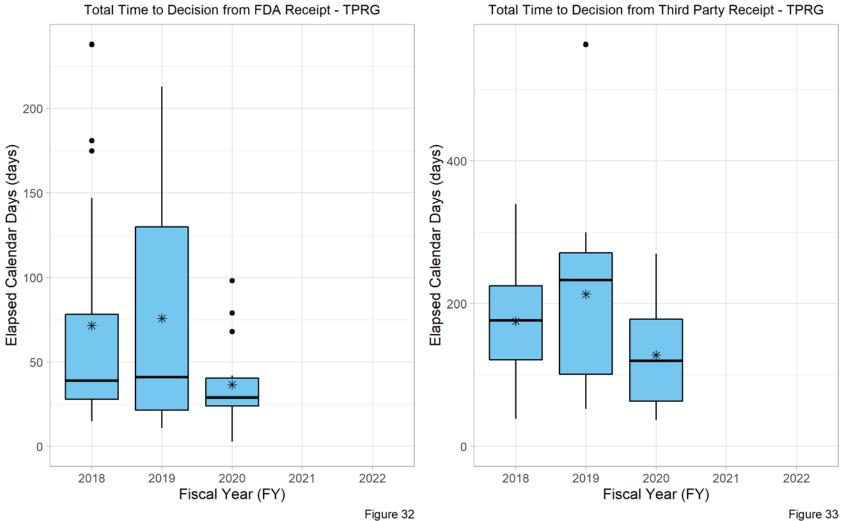
Page 45 of 54

Table 3.2: Third Party 510(k) MDUFA IV Decision Performance Goals	s - Regulatory Technology Services, LLC (RTS).
---	--

Performance Metric	FY2018	FY2019	FY2020	FY2021	FY2022
Average Initial Third Party Review Time (Calendar Days)	91	105	125	129	
25th Percentile Initial Third Party Review Time	38	35	42	74	
50th Percentile Initial Third Party Review Time	59	64	62	81	
75th Percentile Initial Third Party Review Time	102	148	133	96	
Maximum Initial Third Party Review Time	594	565	817	336	
Average Third Party Hold Time (Calendar Days)	25	15	16	5	
25th Percentile Third Party Hold Time	0	0	0	0	
50th Percentile Third Party Hold Time	3	0	0	0	
75th Percentile Third Party Hold Time	16	23	0	0	
Maximum Third Party Hold Time	352	78	242	25	
Average Total Third Party Review Time (Calendar Days)	116	120	141	134	
25th Percentile Total Third Party Review Time	52	49	45	81	
50th Percentile Total Third Party Review Time	76	89	71	96	
75th Percentile Total Third Party Review Time	140	155	161	99	
Maximum Total Third Party Review Time	594	565	836	336	
Average Total FDA Review Time (Calendar Days)	32	30	27	24	
25th Percentile Total FDA Review Time	24	24	22	21	
50th Percentile Total FDA Review Time	28	28	27	23	
75th Percentile Total FDA Review Time	30	30	29	26	
Maximum Total FDA Review Time	98	108	66	30	
Average Total Time to Decision from FDA Receipt (Calendar Days)	56	45	42	29	
25th Percentile Total TTD from FDA Receipt	26	25	22	21	
50th Percentile Total TTD from FDA Receipt	30	30	28	23	
75th Percentile Total TTD from FDA Receipt	43	56	30	30	
Maximum Total TTD from FDA Receipt	432	156	269	51	
Average Total Time to Decision from Third Party Receipt (Calendar Days)	147	149	167	158	
25th Percentile Total TTD from Third Party Receipt	77	74	70	104	
50th Percentile Total TTD from Third Party Receipt	105	112	102	125	
75th Percentile Total TTD from Third Party Receipt	172	184	190	126	
Maximum Total TTD from Third Party Receipt	624	580	858	357	

SGS North America (SGS)

Third Party Review Group, LLC (TPRG)



Total Time to Decision from Third Party Receipt - TPRG

Table 4.1: Third Party 510(k) MDUFA IV Decision Performance Goals - Third Party Review Group, LLC (TPRG).

Performance Metric	FY2018	FY2019	FY2020	FY2021	FY2022
Total Third Party 510(k) Submissions Accepted	19	13	16		
Non-MDUFA IV Final Decisions: Withdrawn or Deleted (%)	1 (5%)	2 (15%)	1 (6%)		
MDUFA IV Final Decisions: SE or NSE (%)	18 (95%)	11 (85%)	14 (88%)		
Pending Final Decision for less than 30 FDA days (%)	0 (0%)	0 (0%)	0 (0%)		
Pending Final Decision for more than 30 FDA days (%)	0 (0%)	0 (0%)	1 (6%)		
Current Performance: Third Party Submissions that received MDUFA IV Final Decisions (SE or NSE) within 30 FDA Days (%)	89%	64%	93%		
Average Holds					
Third Party Submission with a Final Decision	19	13	15		
Total # Requests for Additional Information (Holds)	11	7	5		
Average # Requests for Additional Information per Submission	0.58	0.54	0.33		
Third Party Recommendation and Final Decision Agreement					
Third Party Submissions with a Final Decision	19	13	15		
Third Party SE Recommendations	19	13	15		
Third Party NSE Recommendations	0	0	0		
Third Party SE Recommendations with a Final Decision	19	13	15		
MDUFA IV Final Decision					
SE	18	10	13		
NSE	0	1	1		
Non-MDUFA IV Final Decision					
Withdrawn	0	1	1		
Deleted	1	1	0		
Third Party NSE Recommendations with a Final Decision	0	0	0		
MDUFA IV Final Decision					
SE	0	0	0		
NSE	0	0	0		
Non-MDUFA IV Final Decision					
Withdrawn	0	0	0		
Deleted	0	0	0		

 Table 4.2: Third Party 510(k) MDUFA IV Decision Performance Goals - Third Party Review Group, LLC (TPRG).

Performance Metric	FY2018	FY2019	FY2020	FY2021	FY2022
Average Initial Third Party Review Time (Calendar Days)	104	137	92		
25th Percentile Initial Third Party Review Time	76	58	38		
50th Percentile Initial Third Party Review Time	100	77	72		
75th Percentile Initial Third Party Review Time	126	215	133		
Maximum Initial Third Party Review Time	219	386	246		
Average Third Party Hold Time (Calendar Days)	44	41	12		
25th Percentile Third Party Hold Time	0	0	0		
50th Percentile Third Party Hold Time	10	10	0		
75th Percentile Third Party Hold Time	54	61	13		
Maximum Third Party Hold Time	184	161	70		
Average Total Third Party Review Time (Calendar Days)	147	178	103		
25th Percentile Total Third Party Review Time	99	72	40		
50th Percentile Total Third Party Review Time	148	203	91		
75th Percentile Total Third Party Review Time	198	237	165		
Maximum Total Third Party Review Time	285	473	246		
Average Total FDA Review Time (Calendar Days)	29	35	25		
25th Percentile Total FDA Review Time	24	19	24		
50th Percentile Total FDA Review Time	28	29	29		
75th Percentile Total FDA Review Time	30	46	30		
Maximum Total FDA Review Time	54	90	43		
Average Total Time to Decision from FDA Receipt (Calendar Days)	72	76	37		
25th Percentile Total TTD from FDA Receipt	28	22	24		
50th Percentile Total TTD from FDA Receipt	39	41	29		
75th Percentile Total TTD from FDA Receipt	80	130	42		
Maximum Total TTD from FDA Receipt	238	213	98		
Average Total Time to Decision from Third Party Receipt (Calendar Days)	176	213	128		
25th Percentile Total TTD from Third Party Receipt	119	101	63		
50th Percentile Total TTD from Third Party Receipt	177	233	120		
75th Percentile Total TTD from Third Party Receipt	227	271	182		
Maximum Total TTD from Third Party Receipt	339	563	270		



TUV SUD America Inc. (TUV)

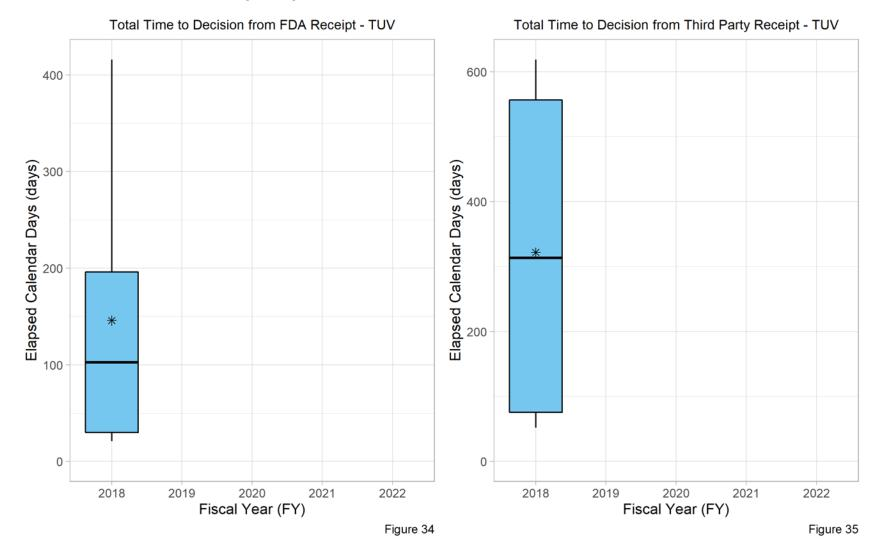


 Table 5.1: Third Party 510(k) MDUFA IV Decision Performance Goals - TUV SUD America Inc. (TUV).

Performance Metric	FY2018	FY2019	FY2020	FY2021	FY2022
Total Third Party 510(k) Submissions Accepted	7				
Non-MDUFA IV Final Decisions: Withdrawn or Deleted (%)	1 (14%)				
MDUFA IV Final Decisions: SE or NSE (%)	6 (86%)				
Pending Final Decision for less than 30 FDA days (%)	0 (0%)				
Pending Final Decision for more than 30 FDA days (%)	0 (0%)				
Current Performance: Third Party Submissions that received MDUFA IV Final Decisions (SE or NSE) within 30 FDA Days (%)	50%				
Average Holds					
Third Party Submission with a Final Decision	7				
Total # Requests for Additional Information (Holds)	5				
Average # Requests for Additional Information per Submission	0.71				
Third Party Recommendation and Final Decision Agreement					
Third Party Submissions with a Final Decision	7				
Third Party SE Recommendations	7				
Third Party NSE Recommendations	0				
Third Party SE Recommendations with a Final Decision	7				
MDUFA IV Final Decision					
SE	5				
NSE	1				
Non-MDUFA IV Final Decision					
Withdrawn	0				
Deleted	1				
Third Party NSE Recommendations with a Final Decision	0				
MDUFA IV Final Decision					
SE	0				
NSE	0				
Non-MDUFA IV Final Decision					
Withdrawn	0				
Deleted	0				

 Table 5.2: Third Party 510(k) MDUFA IV Decision Performance Goals - TUV SUD America Inc. (TUV).

Performance Metric	FY2018	FY2019	FY2020	FY2021	FY2022
Average Initial Third Party Review Time (Calendar Days)	177				
25th Percentile Initial Third Party Review Time	31				
50th Percentile Initial Third Party Review Time	106				
75th Percentile Initial Third Party Review Time	385				
Maximum Initial Third Party Review Time	409				
Average Third Party Hold Time (Calendar Days)	101				
25th Percentile Third Party Hold Time	0				
50th Percentile Third Party Hold Time	69				
75th Percentile Third Party Hold Time	122				
Maximum Third Party Hold Time	341				
Average Total Third Party Review Time (Calendar Days)	277				
25th Percentile Total Third Party Review Time	42				
50th Percentile Total Third Party Review Time	276				
75th Percentile Total Third Party Review Time	502				
Maximum Total Third Party Review Time	531				
Average Total FDA Review Time (Calendar Days)	46				
25th Percentile Total FDA Review Time	23				
50th Percentile Total FDA Review Time	34				
75th Percentile Total FDA Review Time	75				
Maximum Total FDA Review Time	88				
Average Total Time to Decision from FDA Receipt (Calendar Days)	146				
25th Percentile Total TTD from FDA Receipt	23				
50th Percentile Total TTD from FDA Receipt	103				
75th Percentile Total TTD from FDA Receipt	210				
Maximum Total TTD from FDA Receipt	416				
Average Total Time to Decision from Third Party Receipt (Calendar Days)	322				
25th Percentile Total TTD from Third Party Receipt	72				
50th Percentile Total TTD from Third Party Receipt	314				
75th Percentile Total TTD from Third Party Receipt	562				
Maximum Total TTD from Third Party Receipt	619				

Change Log

Date	Description
2018-January	Initial Report
2018-October	Added new 3PRO - ADAS
2018-October	Added boxplot legend
2019-January	Added new 3PRO - BDC
2019-January	Updated timeline graphic
2019-January	Added reporting by Fiscal Year and plots for individual 3PROs
2019-February-14	Process change for new second hold policy requiring concurrence from the 510(k) Third Party FDA staff. This change may affect Average Holds and the rate of NSE decisions.
2019-April	Added cumulative submission count graph
2019-April	Clarified definitions to state reporting is for MDUFA decisions (SE or NSE)
2020-July	Added new 3PRO - COLA
2021-January	Added new 3PROs - BSV and SGS